



# Academic Senate Agenda

Facili	itator	:: Dr	. Minodora Moldo	veanu,	President	Recorder: Noemi Monterroso,	, Secretary
_							

**Date:** March 7, 2024 **Time:** 2:00-3:30 p.m. **Location: In Person – IB1-106** 

#### Vision:

Compton College will be the leading institution of student learning and success in higher education.

#### **Mission Statement:**

Compton College is a welcoming and inclusive community where diverse students are supported to pursue and attain student success. Compton College provides solutions to challenges, utilizes the latest techniques for preparing the workforce and provides clear pathways for completion of programs of study, transition to a university, and securing living-wage employment.

23 Voting Members	Moore, Sean	Ex-Officio Voting Member Ser
Blake, Eckko	Morales, Janette	Conn, Brad-DEFC
Elfarissi, Hassan	Schwitkis, Kent	Moore, Sean-Curric. Chair
Ekimyan, Roza	Tavarez, Juan	Morales, Janette-Un. Pres
Hobbs, Charles	Thomas, Shirley	
Lopez, Karina	Uch, Mandeda	Guests
Lopez, Nathan	Valdry, Andree	Berger, Sheri-VP Ac. Aff.
Martinez, Jose	Van Overbeck, Michael	
Martinez, Victoria	West, Pamela	
Maruri, Carlos	Woodward, Valerie	
Moldoveanu, Minodora	Joanna Wyatt	_
Monterroso, Noemi		

# Agenda

Public comments will be allowed during the discussion portion of each agenda item whether they are direct, indirect, oral, written, or otherwise, and will be limited to 3 minutes per person.

- 1. Call to Order
- 2. Approval of Agenda
- 3. Review and Approval of Minutes from December 7th, 2023
- 4. Reports
  - a. President's Report
  - b. Associated Student Government (ASG) Report
  - c. Vice President's Report
  - d. Curriculum Report
  - e. Accreditation Faculty Coordinator Report
  - f. Academic Affairs Report
  - g. Distance Education Faculty Coordinator (DEFC) Report
  - h. Faculty Development Committee Report
  - i. Enrollment Committee Report
  - j. Open Educational Resources (OER) Committee Report
  - k. LGBTO+ Committee Report
  - 1. First Year Experience (FYE) Committee Report
  - m. Student Learning Outcomes (SLO) Coordinator Report

#### 5. Presentation

a. Dr. Keith Curry

#### 6. Consent Items

a. Course Inactivation: BUS - 103 Intermediate Accounting; BUS - 104 Intermediate Accounting; and BUS - 109 Quick Books.

#### 7. Unfinished Business

a. Compton College CCCCO Feedback to EEO Plan 2023-2026

# 8. New Business

- a. Equivalency for Biology for Prof. Arneisha Bryant-Horn
- b. NACC Staff Survey
- c. BP/AR 4021
- d. AR 4103
- e. AR 5011

#### 9. **Discussion Items**

- a. Dual Enrollment and the Need for a Dual Enrollment Taskforce
- b. Increasing Focus on Career Preparation in Our Courses and as a College
- c. Ideas of Issues to Tackle as a Senate

#### 10. Informational Items

- a. Dr. Curry's Response to Senate Decisions Jan. 3, 2024
- b. Library/Student Success Center Renaming Request
- c. Compton College's Economic Impact on the Surrounding Community
  - i. Impact Analysis Comparison

- ii. Compton Fact Sheet
- iii. Compton Executive Summary
- iv. Compton College Economic Impact (Ligthcast)

#### d. Committee Vacancies

- 1. Curriculum Committee: 1 -STEM, 1 Counselor High Priority Meets 2<sup>nd</sup> & 4<sup>th</sup> Tuesday of the month 2-3:30 pm in person
- 2. Enrollment Committee 1 Faculty Co-Chair Meets 4<sup>th</sup> Tuesday of the month 12-1 pm on zoom
- 3. Faculty Development Committee Members: Meeting 3rd Tue of month 1-2 pm need faculty from BIST, STEM, Counseling
- 4. FYE Taskforce 1 Faculty Co-Chair Meetings 3rd Friday of the month from 9:30-10:30am via zoom
- 5. Equitable Approaches to Community Safety and Health Taskforce need several faculty
- 6. DEAC Student Rep, HEPS, BIST. Meets the last Tue of month, at 1 pm, in person.
- 8. Student Success Committee 1 faculty; meets every 3<sup>rd</sup> Thursday 1:00 p.m. -2:00 p.m.
- 9. PLEC 1 faculty meets 1st Friday at 11:00 a.m. via Zoom
- 10. Health Benefits Committee 1 faculty (as co-chair)
- 11. Incentivizing the Student Experience Taskforce 1 faculty Meetings: TBD based on members' availability

# d. SLO Completion:

		Total Distributed Scorecards	Total Completed Scorecards
Organization	Course Code		
Administration of Justice		45	29
Air Conditioning & Refrigeration		16	14
Art		54	50
Astronomy/Physics		69	69
Auto Collision Repair/Painting		22	22
Automotive Technology		16	16
Biological Sciences		140	112
Business		51	51
Chemistry		51	41
Child Development		102	97
Communication Studies		69	57
Computer Information Systems		64	53

Cosmetology	82	80
Dance and Theatre	49	47
Engineering Technology	38	38
English as a Second Language	24	19
English Lit/Rhetoric & Composition; Academic Strategies; and, Humanities	209	184
Ethnic Studies	27	22
Fire & Emergency Technology	1	1
General Sciences/ General Studies/ Biological and Physical Sciences	44	32
General Studies	22	20
General Studies (includes Anthropology, Women's Studies, Economics)	126	91
History	82	62
Human Development	52	43
Kinesiology and PE	118	89
Languages	94	85
Liberal Studies	10	10
Library and Library Science	4	3
Machine Tool Technology & Manufacturing Technology	17	17
Mathematics	195	170
Music	50	28
Nursing	287	172
Political Science	55	52
Psychology	96	89
Social Media & Film/Video	23	23
Sociology	2	1
Welding	16	15
Grand Total	2422	2004

# 11. Future Agenda Items

- 12. Public Comment
- 13. Adjournment

Next Scheduled Meeting: March 21st, 2024 Location: IB1-106

# COMPTON COLLEGE ACADEMIC SENATE MEETING DATES AND LOCATIONS (1st & 3rd Thursday)

FALL 2023	<u>LOCATION</u>	SPRING 2024	<b>LOCATION</b>
September 7	Board Room	February 22	Board Room
September 21	Board Room	March 7	Board Room
October 5	Board Room	March 21	Board Room
October 19	Board Room	April 4	Board Room
November 2	Board Room	April 18	Board Room
November 16	Board Room	May 2	Board Room
December 7	Board Room	May 16	Board Room

Per the *Brown Act*, all votes must be recorded by name. Only Nos and Abstentions will be recorded by name in the minutes. If a senator was signed in to the meeting and did not vote No/Abstain, their vote will be assumed to be a Yes.

# **CCC Academic Senate Roster 2023-2024 (26 Voting Members)**

#### **Officers:**

President/Chairperson Minodora Moldoveanu (22-24)

Vice President/Pres. Elect Sean Moore (23-24)

Secretary/Secretary Noemi Monterroso (22-24)

#### **Members:**

# Fine Arts, Communication and Humanities (5)

Charles Hobbs (21-24)

Juan Tavarez (23-26)

Susan Johnson (23-26)

Andree Valdry (23-26)

Valerie Woodward (20-24)

# Counseling (5)

Eckko Blake (23-26)

Vacant (23-26)

Carlos Maruri (21-24)

Noemi Monterroso (21-24)

Karina Lopez (23-26)

#### **Social Sciences (3)**

Nathan Lopez (23-26)

Jesse Mills (21-24)

Pam West (23-26)

# **Business and Industrial Studies (3)**

Vacancy (21-24)

Sean Moore (23-26)

Michael Van Overbeck (23-26)

# Science, Technology, Engineering and Mathematics (5)

Hassan Elfarissi (23-26)

Jose Martinez (23-26)

Kent Schwitkis (23-26)

Jose Villalobos (23-26)

Vacancy (22-25)

# **Health and Public Services (3)**

Vacancy (23-26)

Shirley Thomas (21-24)

Roza Ekimyan (23-26)

#### **Adjunct Faculty (2)**

Joanna Wyatt (22-25)

Victoria Martinez (23-26)

# **Ex Officio Voting Members**

Janette Morales – Union President (23-25)

Sean Moore – Curriculum Chair (22-24)

	8	3	
Corina Diaz – Brad Conn – I	Faculty Development Committee Distance Education Faculty Coordi	Chair (22-24) nator (22-24)	





tors
arrag
kimy
llis, S
strad
orona
obbs
ahn,
ladrid
lason
lartin

#### Academic Senate Minutes

Facilitator: Dr. Minodora Moldoveanu, President

Date: December 7, 2023

Time: 2:00-3:30 p.m.

Recorder: Noemi Monterroso, Secretary

Location: In Person – Board Room

#### Vision:

Compton College will be the leading institution of student learning and success in higher education.

#### **Mission Statement:**

Compton College is a welcoming and inclusive community where diverse students are supported to pursue and attain student success. Compton College provides solutions to challenges, utilizes the latest techniques for preparing the workforce and provides clear pathways for completion of programs of study, transition to a university, and securing living-wage employment.

25 Voting Members	_X_ Moldoveanu, Minodora	_X_ Joanna Wyatt Se
_X_ Blake, Eckko	_X_ Monterroso, Noemi	
Elfarissi, Hassan	_X_ Moore, Sean	Ex-Officio Voting Members
_X_ Ekimyan, Roza	_X_ Morales, Janette	_X_ Conn, Brad-DEFC
_X_ Hobbs, Charles	_X_ Schwitkis, Kent	_X_ Moore, Sean-Curric. Chai
X_ Johnson, Susan	_X_ Tavarez, Juan	X Morales, Janette-Un. Pres
X_ Lopez, Karina	Thomas, Shirley	
X_ Lopez, Nathan	Valdry, Andree	Guests
Martinez, Jose	_X_ Van Overbeck, Michael	_X_ Berger, Sheri-VP Ac. Aff.
X Martinez, Victoria	X Villalobos, Jose	X David McPatchell
X Maruri, Carlos	X West, Pamela	X Kendahl Radcliffe
X Mills, Jesse	X Woodward, Valerie	

#### Agenda

Public comments will be allowed during the discussion portion of each agenda item whether they are direct, indirect, oral, written, or otherwise, and will be limited to 3 minutes per person.

# 1. Call to Order at 2:09pm

#### 2. Approval of Agenda

- Amendment: Correct dates on Consent Agenda Items 11/7 to 11/14
- Jesse M. motioned to approve amended agenda. Carlos M. seconded

# 3. Review and Approval of Minutes from November 2nd, 2023

• Brad C. motioned to approve minutes. Jesse M. seconded

# 4. Reports

- a. President's Report Minodora Moldoveanu
  - o Thanked everyone for all hard work being done at Compton College
  - o Next senate meeting 2/22/24
- b. Associated Student Government (ASG) Report
- c. Vice President's Report Sean Moore
  - o Reviewed 2023-2024 BP and AR Flow Chart Update
  - o Spring 2024 ARs expected to move forward: AR 4222, 4225, 4025, 4231, and 4051
  - AR 4231 Grade Change Policy: Academic Senate Executive Board met with the district on 11-27-23. Data regarding a timeline and number of students requesting grade changes is being collected to discuss.
- d. Accreditation Faculty Coordinator Report
- e. Academic Affairs Report
  - AR4021: Program Discontinuance suggestions from Consultative Council will be sent to Sean M.
  - o AR4105: Waiting for feedback
  - o AR4103: Work experience waiting for feedback about repeatability from the CCCCO

# f. Curriculum Report – Sean Moore

- Last College Curriculum Committee meeting for Fall 2023 was on 11-28-23
- o First College Curriculum Committee meeting for Spring 2024 will be scheduled for 2-27-23
- o Winter curriculum open labs will be made available for PD—Dates to be announced
- Curriculum Chair attended the ASCCC Fall 2023 Fall Plenary event. The adopted resolutions are available to view on the ASCCC website: <a href="https://asccc.org/events/2023-fall-plenary-session">https://asccc.org/events/2023-fall-plenary-session</a>
  - Key Resolutions: 3.01 Academic Senate Support for Increasing Faculty Diversity and Advancing Diversity, Equity, Inclusion, and Accessibility in Evaluation and Tenure Review Processes; 7.06 Support Waiver of Transcript Fees for Current and Formerly Incarcerated Rising Scholars; 9.01 Support Revisions to Title 5 to Include DEIA in the Course Outline of Record; 15.04 Allowing the Use of Credit for Prior Learning on Cal-GETC; and 17.04 Addressing the Health and Well-being Crisis Among California's Community College Students.
- Handout: ADT Compliance with Assembly Bill 928 and CalGETC Curriculum Submission Guidance

- Implementation will occur by Fall 2025. It will require we update COR and may take
  a bit more work than expected because not all the information for ADTs was
  transferred over when we transitioned from ECC
- g. Distance Education Faculty Coordinator (DEFC) Report Brad Conn
  - DE recertification will be every 3 years, faculty will be able to select which course to demo,
     12 hours of PD will be required for recertification
- h. Faculty Development Committee Report
- i. Enrollment Committee Report Minodora Moldoveanu
  - o Committee voted for the proposals to use the \$100,000. Report will be sent to Cabinet for review/approval
- j. Open Educational Resources (OER) Committee Report Nathan Lopez
  - No Report
- k. LGBTQ+ Committee Report
- 1. First Year Experience (FYE) Committee Report
- m. Student Learning Outcomes (SLO) Coordinator Report

#### 5. Consent Items

- Kent S. motioned to approve Consent Agenda Items. Jesse M. seconded. Approved
  - a. From the November 14th Curriculum Committee Meeting
    - i. <u>2-Year CTE Course Review—No Proposed Changes</u>: BUS 101 Financial Accounting; BUS 102 Managerial Accounting; BUS 111 Accounting for Small Business; BUS 120 Business Management; and BUS 121 Human Resources Management.
    - ii. <u>Course Review: Articulation Transfer Review; Course Description Revision; Distance Education</u>: CH 101 Personal and Community Health Issues.
    - iii. <u>Course Review: Articulation/Transfer Review</u>: SOCI 207 Introduction to Human Services and Social Work.
    - iv. New Course—Second Read: ENGL 101E Enhanced Reading and Composition.

# b. From the November 28th Curriculum Committee Meeting

- i. <u>2-Year CTE Course Review—SLO Update—Course Description Update—DE</u>: CDEV 125 Child Development Practicum I.
- ii. <u>2-Year CTE Course Review—No proposed changes</u>: CDEV 152 Curriculum and Strategies for Children with Special Needs.
- iii. <u>New Courses:</u> CIS 161 Introduction to Application Development Environment: Swift; CIS 162 Programming Fundamentals; CIS 163 Programming Fundamentals I: Apple Swift I; and CIS 164 Programming Fundamentals II: Apple Swift II.

#### 6. Unfinished Business

- a. AR 4105 Distance Education
  - o Brad C. motioned to open discussion on item 6a. Charles H. seconded
  - o Discussion regarding Online with In-person Proctored Assessment (OPA) language
    - Offering these courses might affect enrollment in online courses since many students are outside the area and cannot travel to campus
    - Many students enrolling in an online course do not expect to travel or do anything in person or specific date/time

- Taking it out of AR will not prevent this type of scheduling from occurring since it would be considered a hybrid course. Hybrid courses would allow in person proctored exams like this
- Offering OmA Might depend on topic/subject. Some topics like MATH may be a little easier for students to cheat
- o Jesse M. motioned to remove OPA language from AR. Valerie W. seconded. Approved

#### 7. New Business

- a. First/Second/Approve: Retention and Persistence Plan
  - o Carlos M. motioned to open discussion on item 7a. Susan J. seconded
  - Charles H. motioned to approve Retention and Persistence Plan. Kent S. seconded. Approved
- b. Equivalency Application for Ethnic Studies Damien Montano Approved
  - o Carlos M. motioned to open discussion on item 7b. Jesse M. seconded
  - o Nathan L. motioned to approve decision. Valerie W. seconded. Approved
- c. Equivalency Application for Ethnic Studies Michael Clark Denied
  - o Nathan L. motioned to open discussion on item 7c. Jesse M. seconded
  - o Nathan L. motioned to approve decision. Kent S. seconded. Approved
- d. Ethnic Studies Job Description Revision
  - o Nathan L. motioned to open discussion on item 7d. Valerie W. seconded
  - We should be using minimum qualifications outlined in ASCCC webpage. Our job description is outdated
  - o Jesse M. motioned to approve revision. Nathan L. seconded. Approved
- e. Taskforce Formation to Draft the Constitution and Bylaw Editing Process
  - o Michael V. motioned to open discussion on item 7e. Kent S. seconded
  - o Roza E. motioned to create taskforce. Valerie W. seconded. Approved
  - Senators agreed to create adhoc taskforce to provide a Constitution and Bylaw Editing Process proposal to Senate. After Academic Senate approves editing process, a new taskforce will be formed to propose Constitution and Bylaw edits using new editing process
  - O Sean M. will lead taskforce to create editing process. Volunteers: Roza E., Kent S., Janette M., Minodora M.

#### 8. Discussion Items

- a. Ideas of Issues to Tackle as a Senate
  - o E-mail Minodora with any ideas that Senate should tackle
  - o Idea: Discuss Summer Retreat

#### 9. Informational Items

- a. Approved Resolutions at the ASCCC Fall Plenary
- b. Dr. Curry's Response to Decisions Made by the Senate During the October 19 and November 2<sup>nd</sup> Senate Meetings
- c. Committee Vacancies

Curriculum Committee: 1 BIST Faculty, 1 HEPS, 1 -STEM, 1 Counselor, 1 Student Rep – High Priority – Meets 2<sup>nd</sup> & 4<sup>th</sup> Tuesday of the month 2-3:30 pm – in person

Enrollment Committee – 1 Faculty Co-Chair – Meets 4<sup>th</sup> Tuesday of the month 12-1 pm on zoom

Faculty Development Committee Members: Meeting 3rd Tue of month 1-2 pm - need faculty from BIST, STEM, Counseling

FYE Taskforce – 1 Faculty Co-Chair – Meetings 3rd Friday of the month from 9:30-10:30am via zoom

Equitable Approaches to Community Safety and Health Taskforce – need several faculty

DEAC - Student Rep, HEPS, Adjunct Faculty Rep

Calendar Committee - needs several faculty

Student Success Committee - 1 faculty; meets every 3<sup>rd</sup> Thursday 1:00 p.m. -2:00 p.m. PLEC - 1 faculty - meets 2<sup>rd</sup> Friday at 11:00 a.m. via Zoom

# 10. Future Agenda Items

#### 11. Public Comment

# 12. Adjournment at 2:58pm

**Next Scheduled Meeting: February 22nd, 2023** 



# COMPTON COMMUNITY COLLEGE DISTRICT

EQUAL EMPLOYMENT OPPORTUNITY PLAN 2023-2026

COMPTON COMMUNITY COLLEGE DISTRICT

BOARD APPROVED: MARCH 2024FIRST READ: FEBRUARY 2024

# Compton Community College District's 2023-2026 EEO Plan Contents

Plan Component 1: Introduction	2
Plan Component 2: Definitions	3
Plan Component 3: EEO & Nondiscrimination in Employment Policy Statement	6
Plan Component 4: Delegation of Responsibility, Authority & Compliance	7
Plan Component 5: EEO Advisory Committee	9
Plan Component 6: Complaints	0
Plan Component 7: Notification of EEO Plan and Policy	1
Plan Component 8: Training for Screening/Selection Committees	2
Plan Component 9: Annual Notification to Community Based and Professional Organizations	
Plan Component 10: Analysis of District Workforce and Applicant Pool Reference Analysis	4
Plan Component 11: Determining Underrepresented Groups in Job Categories	4
Plan Component 12: Measures to Address Underrepresentation	6
Plan Component 13: Strategies for Multiple Methods and Timetable for Implementation 1	7
Plan Component 14: Annual Certification to Compton Community College District's Board o Trustees and the California Community College Chancellor's Office	
Appendix A: EEO Plan Annual Community Organizations Distribution List	3
Appendix B: Compton College Employee Analysis Report 2023	9
Introduction	9
Compton College Employee Population & Classification	0
Gender Distribution of Compton College Employees	3
Age Distribution of Compton College Employees	7
Ethnic Group and Gender Distribution of Compton College Applicants	0
Key Comparators in EEO Analyses	2
Reference Data/Charts RE: Underrepresentation cited in Component 13	
Conclusion4	8

# Plan Component 1: Introduction

Compton Community College District continues to encourage a welcoming work environment that fosters and celebrates diversity which promotes and rewards employee excellence. The District believes diversity enriches the educational experience through the exchange of different ideas, beliefs, experiences, and perspectives; promotes personal growth because it challenges stereotypes, preconceptions, and bias; encourages critical thinking, and helps people learn to communicate effectively with others of varied backgrounds.

To properly serve a diverse community, the District will endeavor to attract, hire, and retain faculty and staff who are sensitive to, and knowledgeable of, the needs of the continually changing student body it serves. We strive for a culture of belonging and psychological safety.

The Equal Employment Opportunity Plan contains procedures for the hiring of academic and classified staff; the requirements for a complaint process for noncompliance with the Title 5 provisions relating to equal employment opportunity programs; complaint procedures relating to unlawful discrimination; establishment of an Equal Employment Opportunity Advisory Committee; methods to support equal employment opportunity and an environment that is welcoming to all; and procedures for dissemination of the Equal Employment Opportunity Plan. This plan is intended to assist with this important conversation of inclusion and equity and to provide a structure to promote equal employment opportunities.

Sincerely,

Keith Curry, Ed.D. President/Chief Executive Officer



#### Plan Component 2: Definitions

Reference Title 5 § 53001

- (a) Adverse impact. "Adverse impact" refers to statistical measure (such as those outlined in the EEO Commission's "Uniform Guidelines on Employee Selection Procedures") that is applied to the effects of a selection procedure and demonstrates a disproportionate negative impact on any group protected from discrimination pursuant to Government Code Section 12940. A disparity identified in each selection process will not be considered to constitute an adverse impact if the numbers involved are too small to permit a meaningful comparison.
- (b) Business Necessity. "Business necessity" means circumstances which justify an exception to the requirements of section 53021 (b)(1) because compliance with that section would result in substantial additional financial cost to the District or pose a significant threat to human life or safety. Business necessity requires greater financial cost than mere business convenience. Business necessity does not exist where there is an alternative that will serve business needs equally well.
- (c) State Chancellor's Office. "State Chancellor's Office" refers to this documents' reference to the California Community College's Chancellor's Office.
- (d) Cultural Proficiency. "Cultural Proficiency" refers to encompassing successful teaching and other interactions with both students and colleagues from a variety of cultures. It requires a contextual understanding that numerous social and institutional dynamics, including the effects of inequities, affect how students are being taught and treated, and translates that understanding to the removal of barriers to student success.
- (e) Culture. "Culture" refers to those things that are shared within a group or society: shared knowledge and beliefs, shared values, shared behavioral expectations, and principles that are widely used or recognized. "Cultural" therefore refers to more than simply race and ethnicity.
- (f) Diversity. "Diversity" refers to a condition of broad inclusion in an employment environment that offers equality and respect for all persons. A diverse educational community recognizes the educational benefits that flow from employee populations that are varied by age, ancestry, color, gender, gender identity, gender expression, genetic information, marital status, medical condition, national origin, parental status, physical or mental disability, pregnancy, race or ethnicity, religion, sexual orientation, or veteran status.
- (g) Equal Employment Opportunity. "Equal Employment Opportunity" refers to the existence of a situation in which all qualified individuals have a full and fair opportunity to compete for hiring and promotion and to enjoy the benefits of employment with the District. Equal employment opportunity also involves identifying and eliminating barriers to employment that are not job related; and creating an environment which fosters cooperation, acceptance, democracy, and free expression of ideas and that is welcoming to men and women, persons with disabilities, and individuals from all ethnic and other groups protected from discrimination pursuant to Government Code (h) Section 12940 or Title 5 § 5300 et seq. Equal employment opportunity should exist at all levels in the seven job categories: (h) In-house or

Promotional Only Hiring. "In-house or promotional only" hiring means that only existing District employees are allowed to apply for a position.

- (i) Equal Employment Opportunity Plan. "Equal Employment Opportunity Plan" refers to a written document in which the District's workforce is analyzed and specific plans and procedures are set forth for promoting equal employment opportunity.
- (j) Equal Employment Opportunity Programs. "Equal Employment Opportunity Programs" refers to all of the various methods by which equal employment opportunity is promoted. Such methods include but are not limited to: using nondiscriminatory employment practices, actively recruiting, monitoring and taking additional steps consistent with the requirements of Title 5 § 53006.
- (k) Equal Pay Act of 1963(EPA). "Equal Pay Act of 1963(EPA)" refers to a law that makes it illegal to pay different wages to men and women if they perform equal work in the same workplace.
- (1) Ethnic Geroup Lidentification. "Ethnic group identification" refers to an individual's identification in one or more of the ethnic groups reported to the Chancellor pursuant to Title 5 § 53004. These groups shall be more specifically defined by the Chancellor in accordance with State and Federal law. In-house or Promotional Only Hiring means that only existing district employees are allowed to apply for a position.
- (m) In-house or Promotional Only Hiring. "In-house or promotional only" refers to hiring that allows only existing district employees to apply for a position.
- (n) Monitored Group. "Monitored group" refers to those groups identified in section Title 5 § 53004(b) for which monitoring and reporting is required pursuant to Title 5 § 53004(a):
- (1) Executive/administrative/managerial;
- (2) Faculty and other instructional staff;
- (3) Professional non-faculty;
- (4) Secretarial/clerical;
- (5) Technical and paraprofessional,
- (6) Skilled crafts; and
- (7) Service and maintenance
- (o) Person with a Disability. "Person with a disability" refers to any person who (1) has a physical or mental impairment as defined in Government Code section 12926 which limits one or more of such person's major life activities, (2) has a record of such an impairment, or (3) is regarded as having such an impairment. A person with a disability is "limited" if the condition makes the achievement of the major life activity difficult.
- (p) Projected Representation. "Projected representation" means the percentage of persons from a monitored group determined by the President/Chief Executive Officer to be available and qualified to perform the work in question.

- (q) Race/Ethnic Categories. "Race/Ethnic Categories" refers to the categories that are used for race and ethnicity data within this plan as follows:
- American Indian or Alaska Native A person having origins in North and South American (including Central America), and who maintain a tribal affiliation or community attachment.
- Asian a person having origins in the Far-East, Southeast Asia, or the Indian Subcontinent, including for example, Cambodia, China, India, Japan, Korea, Malaysia, Pakistan, the Philippine Islands, Thailand and Vietnam.
- Black or African American a person having origins in any of the black racial groups of Africa.
- Hispanic or Latino a person of Cuban, Mexican, Puerto Rican, South or Central American, or other Spanish culture or origin regardless of race.
- •Native Hawaiian or Other Pacific Islander a person having origins in Hawaii, Guam, Samoa, or other Pacific Islands.
- White a person having origins in any of the original peoples of Europe, the Middle East, or North Africa.
- (r) Reasonable Accommodation. "Reasonable accommodation" refers to the efforts made on the part of the District to remove artificial or real barriers which prevent or limit the employment and upward mobility of persons with disabilities. "Reasonable accommodations" may include the items designated in section 53025.
- (s) Screening or Selection Procedure. "Screening or selection procedure" refers to any measure, combination of measures, or procedure used as a basis for any employment decision. Selection procedures include the full range of assessment techniques, including but not limited to, traditional paper and pencil tests, performance tests, and physical, education, and work experience requirements, interviews, and review of application forms.
- (t) Significantly Underrepresented Group. "Significantly underrepresented Underrepresented group" refers to any monitored group for which the percentage of persons from that group employed by the District in any job category listed in section 53004(a) is below eighty percent (80%) of the projected representation for that group in the job category in question.
- (u) Equity. Per the Equity Statement in Compton College District's Student Equity and Achievement Plan Adopted by the Board of Trustees on November 22, 2022. Equity refers to achieving parity in student educational outcomes, regardless of race and ethnicity, background, or identity. Equity processes ensure that all people have an equal opportunity to engage and succeed in a high-quality educational experience while providing all students with the tools to support their academic, career, and personal goals. Compton College students identify needs and solutions to equity problems on campus. Compton College identifies and removes barriers that produce inequity and intentionally designs new programs or refines services to provide each student with what they need to be successful in their college experience.

# Plan Component 3: EEO & Nondiscrimination in Employment Policy Statement

Reference Title 5 § 53002 and § 59300

The Compton Community College District (CCCD) is committed to the principles of equal employment opportunity and has designed this comprehensive plan to provide a practical tool for this purpose. The data driven components of this EEO Plan are grounded in equal employment opportunity principles and guide the administration of all programs to ensure their implementation conforms to Federal and State laws.

It is the District's mission to be a welcoming and inclusive community where diverse students are supported to pursue and attain student success. Compton College provides solutions to challenges, utilizes the latest techniques for preparing the workforce and provides clear pathways for completion of programs of study, transition to a university, and securing livingwage employment. To meet our mission, we acknowledge that students benefit from having a college environment that fosters cooperation, acceptance, democracy and free expression of ideas. This is possible when we strive to achieve a workforce that is welcoming to men, women, persons with disabilities and individuals from all ethnic and other underrepresented groups to ensure the District provides an inclusive educational and employment environment.

The District has adopted policies to specify that all qualified applicants, and all current employees, have full and equal access to employment opportunities, and are not subjected to discrimination in any program or activity. The District, and each individual who represents the District, shall provide access to its services, classes, and programs without regard to national origin, immigration status.—religion, age, gender, gender identity, gender expression, race or ethnicity, color, medical condition, genetic information, ancestry, sexual orientation, marital status, physical or mental disability, pregnancy, or military status, or because he/she isthey are perceived to have one or more of the foregoing characteristics, or based on association with a person or group with one or more of these actual or perceived characteristics (CCCD Board Policy/Administrative Regulation 3410 – Nondiscrimination, Board Policy/Administrative Regulation 3430 – Prohibition of Harassment).

In April 2020, a DEI Taskforce report from the California Community College Chancellor's Office with a "Call to Action" plan was provided to all California Community Colleges with 6 key areas to address with an aim to dismantle the structural inequities that harm students, to implement over the next 5 years. On June 2, 2020, the State Chancellor's Office called on leaders to expedite the existing timeline to implement the recommendations of the Task Force and to actively strategize to act against structural racism with urgency. Based upon this call to action by the State Chancellor, and in response to the importance of this work in the community we serve, the District took immediate action by emphasizing our commitment to respect, equity, diversity, inclusion, and accessibility. On June 16, 2020, the District adopted Resolution NO. 06-16-2020F affirming Compton Community College District Commitment to Faculty and Staff Diversity, on November 13, 2020 a working document responding to the State Chancellor's Office call to action was developed, on May 18, 2021 the District adopted Resolution NO. 05-18-2021A affirming our Commitment to Diversity, Equity and Inclusion, and on June 20, 2023 the District adopted Resolution NO. 6-20-2023C recognizing June as Pride Month. Compton Community College's commitment to DEIA principles is emphasized through these documents/resolutions, various ongoing District planning documents across the institution, and within this 2023-2026 EEO Plan.

# Plan Component 4: Delegation of Responsibility, Authority & Compliance

Reference Title 5 § 53003 (a), (c)(3+) and § 53020 (a)

It is the policy of the District that all employees promote and support equal employment opportunity. Equal employment opportunity requires a commitment and a contribution from every segment of the District. The general responsibilities for the prompt and effective implementation of the Plan are set forth below.

#### Board of Trustees

The Board of Trustees is ultimately responsible for ensuring equal employment opportunity as described within this EEO Plan, including implementation and oversight at the District level and through college operations. The Governing Board is responsible for making measurable progress toward equal employment opportunity by the strategies described in the District's EEO plan. Further, the Board of Trustees will oversee the Chancellor's responsibility to ensure the EEO Plan shall: a. Be developed in collaboration with the District's Equal Employment Advisory Committee; b. Be reviewed and adopted at a regular meeting of the Board of Trustees where it is agendized as a separate action item; c. Cover a period of 3 years, after which a new or revised plan shall be adopted; and d. Be submitted to the State Chancellor's Office at least 90 days prior to its adoption. Comments received from the Chancellor's Office on the proposed plan must be presented to the governing board prior to adoption."

#### 2. President/Chief Executive Officer

The Board of Trustees delegates to the President/Chief Executive Officer the responsibility for ongoing implementation of the Plan and for providing leadership in supporting the District's equal employment opportunity policies and procedures. The President/Chief Executive Officer shall advise the governing board concerning statewide policy emanating from the Board of Governors of the California Community Colleges. The President/Chief Executive Officer shall direct the review of progress towards EEO Program goals for consideration by the board and oversee the adoption by the Board of any recommended changes. The President/Chief Executive Officer shall evaluate the performance of all administrative staff who report directly to <a href="https://link.pink.com/him/herthem">him/herthem</a> on their ability to follow and implement the Plan.

#### 3. Equal Employment Opportunity Officer

The District has designated the Director of Diversity, Compliance, and Title IX as its Equal Opportunity Officer to be responsible for the day-to-day implementation of the Plan. If the designation of the Equal Employment Opportunity Officer changes before this Plan is next revised, the District will notify employees and applicants for employment of the new designee. —The Director of Diversity, Compliance, and Title IX is responsible for administering, implementing and monitoring the Plan, including assuring compliance with the requirements of Title 5, sections 53000 et seq. The Director of Diversity, Compliance, and Title IX is also responsible for receiving complaints, ensuring the plan is posted on the website, ensuring selection procedures are followed and using reliable public and private data to monitor applicant pools.

Equal Employment Opportunity Advisory Committee
 The District has established an Equal Employment Opportunity Advisory Committee to act
 as an advisory body to the Director of Diversity, Compliance, and Title IX and District to

promote understanding and support of equal employment opportunity policies and procedures. The Equal Employment Opportunity Advisory Committee shall assist in the <a href="development and">development and</a> implementation of the Plan in conformance with state and federal regulations and guidelines, monitor equal employment opportunity progress, and provide suggestions for Plan revisions as appropriate.

#### 5. Good Faith Effort

The District shall make a continuous good faith to comply with all the requirements of the



# Plan Component 5: EEO Advisory Committee

Reference Title 5 § 53005 and § 53006

The District has established an Equal Employment Opportunity Advisory Committee ("Advisory Committee") to assist the District in <u>developing</u>, implementing, <u>and revising the its</u> Plan. The committee may also assist in promoting an understanding and support of equal opportunity and nondiscrimination policies and procedures. The committee may work in coordination with other groups on campus to sponsor events, training, or other activities that promote equal employment opportunity, nondiscrimination, retention, and diversity.

Members of the advisory committee as well as members of the district governing board shall receive training in all of the following: Every year, the Advisory Committee shall receive training in all of the following:

The requirements of all applicable federal, state, and local laws, including Title 5 of the California Code of Regulations, Section 53000 et seq.;

Identification and elimination of bias in hiring;

Racial equity and the importance of closing racial equity gaps;

The educational benefits of workforce diversity; and

The role of the Advisory Committee in carrying out the District's EEO Plan.

The committee shall include a diverse membership whenever possible. A substantial good-faith effort to maintain a diverse membership is expected. If the District has been unable to meet this objective, it will document efforts made to recruit advisory committee members who represent diversity. The committee shall be composed of, but not limited to, two (2) faculty members appointed by the Academic Senate President, two (2) classified members appointed by the Compton Community College Federation of Classified Employees, two (2) administrators appointed by the President/CEO, one (1) confidential employee and student representation appointed by the President/CEO, and the EEO Officer.

The Advisory Committee shall hold a minimum of one (1) meeting per academic year, with additional meeting if needed to review EEO and diversity efforts, programs, policies, and progress. When appropriate, the Advisory Committee shall make recommendations to the President/Chief Executive Officer.

The governing board of the college shall receive anti-discrimination training as specified in Title 5 of the California Code of Regulations, Section 53006.

Formatted: Normal

#### Plan Component 6: Complaints

Reference Title 5 § 53003 (c)(4) and § 53026

Complaints Alleging Violation of the Equal Employment Opportunity Regulations (Section 53026)

Complaints alleging violations of this subchapter may be filed against a district by any person using the procedures for employment-related complaints authorized by subchapter 5, commencing with Section 59300. The District has established the following process permitting any person to file a complaint alleging that the requirements of the equal employment opportunity regulations have been violated:

Any person who believes that the equal employment opportunity regulations have been violated may file a <u>verbal or</u> written complaint describing in detail the alleged violation. All complaints shall be signed and dated by the complainant and shall contain, to the best of the complainant's ability, the names of the individuals involved, the date(s) of the event(s) at issue, and a detailed description of the actions constituting the alleged violation.

Complaints involving current hiring processes must be filed as soon as possible after the occurrence of an alleged violation and not later than sixty (60) 180 days after such occurrence unless the complainant can verify a compelling reason for the District to waive the sixty (60) day 180-day limitation.

Complaints alleging violations of the Plan that do not involve current hiring processes must be filed as soon as possible after the occurrence of an alleged violation and not later than ninety (90)—180 days after such occurrence unless the violation is ongoing. As directed by the Chancellor's Office, the decision of the District in complaints pursuant to Section 53026 are final.

Complaints Alleging Unlawful Discrimination or Harassment (Title 5 § 59300)

The District has adopted procedures for complaints alleging unlawful discrimination or harassment. The Director of Diversity, Compliance and Title IX is responsible for receiving such complaints and for coordinating their investigation per Compton Community College District Administrative Regulation 3435.

# Plan Component 7: Notification of EEO Plan and Policy

Reference Title 5 § 53002 and § 53003 (c)(5)

The commitment of the Board of Trustees and the President/Chief Executive Officer to equal employment opportunity is emphasized through the broad dissemination of its Equal Employment Opportunity Plan, policy statement and Board Policy/Administrative Regulation 3420 Equal Employment Opportunity. An Equal Employment policy statement is printed in the college's catalog and class schedule. The Plan and subsequent revisions will be distributed to the District's Board of Trustees, the President/Chief Executive Officer, Administrators/Managers, the Academic Senate, Compton Community College Federation of Employees (Certificated Unit), Compton Community College Federation of Classified Employees representatives, and members of the Equal Employment Opportunity Advisory Committee.

The Human Resources Department will provide all new employees with a copy of the Equal Employment Opportunity Policy Statement at hire and will distribute an annual written notice to employees indicating where the plan can be obtained and summarizing the provisions of the District's Equal Employment Opportunity Plan.

The Plan will be made available on the District's website, and when appropriate, may be distributed by e-mail to employees and community-based/professional organizations, agencies or institutions.

# Plan Component 8: Training for Screening/Selection Committees

Reference Title 5 § 53003 and 53204 (e)

Screening/selection committee membership shall bring a variety of perspectives to the assessment of applicants' qualifications. Screening/selection committees shall include a diverse membership whenever possible, to ensure a variety of perspectives are included in the assessment of applicants. Any organization or individual involved in the recruitment and screening/selection of personnel, whether an employee of the District or not, shall receive appropriate EEO training on the following:

The requirements of Title 5 of the California Code of Regulations, Section 53003 et seq.;

The requirements of all applicable federal, state, and local nondiscrimination laws;

The requirements of the District's Equal Employment Opportunity Plan;

The District's policies on nondiscrimination, recruitment, and hiring

The educational benefits of workforce diversity;

Racial equity and the importance of closing racial equity gaps;

The elimination of bias in hiring decisions; and

Best practices in serving on a selection or screening committee.

Each District employee involved in the recruitment and screening/selection of personnel will be required to participate in a training session and exercise strategies that promote diversity within screening and selection committees. Training is mandatory; individuals who have not received this training will not be allowed to serve on screening/selection committees. The District's Office of Human Resources is responsible for providing the required training for District employees serving on any screening/selection committee.

**Formatted:** Left, Don't adjust space between Latin and Asian text, Don't adjust space between Asian text and numbers

Formatted: Font: +Body (Rockwell)

Formatted: Font: +Body (Rockwell)

# Plan Component 9: Annual Notification to Community Based and Professional Organizations

Reference Title 5 § 53003

To remain broad based in its approach, the District will provide an annual notice to appropriate community-based or professional organizations, agencies and institutions concerning the components of the Plan and will serve to provide information on recruitment to those organizations that may serve as a source for diverse applicants, especially for those within underrepresented populations. The annual notice shall include:

Where to find a copy of the current EEO Plan;

A summary of the EEO Plan;

The web address where the District advertises its job openings; and

Names, departments, and phone numbers of individuals to contact regarding employment information.

A current list of organizations that will receive this annual notice is attached to the Plan (Appendix A). This list may be revised as appropriate and necessary to ensure accuracy and to remain relevant for the purpose for which it was designed.

# Plan Component 10: Analysis of District Workforce and Applicant Pool Reference Analysis

Reference Title 5 § 53003

All recruitment for employment positions conducted by the District shall be conducted consistent with all the requirements set forth in Section 53021 of Title 5 of the California Code of Regulations. Recruitments for all academic positions are also governed by Board Policies and Administrative Regulations and recruitments for all classified positions are also governed by the rules and regulations adopted by the Compton Community College District Personnel Commission. The Personnel Commission's rules and regulations are posted on the <a href="Human Resources Personnel Commission">Human Resources Personnel Commission's website.</a>

The District's Office of Human Resources shall create job announcements using race-conscious and equity-minded language and set qualifications for employment positions consistent with all the requirements set forth in Section 53022 of Title 5 of the California Code of Regulations and that set forth the knowledge, skills, and abilities necessary to job performance. All recruitments include sensitivity to and understanding of the diverse academic, socioeconomic, cultural, disability, gender identity, sexual orientation, and ethnic backgrounds of community college students. Job specifications are reviewed before the position is announced, to ensure conformity with the requirements of Title 5, Section 53021 and state and federal nondiscrimination laws.

The District shall gather and analyze the existing workforce and applicant pool data. This includes data that allows for the District to compare the composition of initial applicant pools, qualified pools, and applicants recommended for interview. It also includes data that allows for the district to track the composition and diversity of who is hired and retained over time, disaggregated by discipline, job category and other relevant measures. See Appendix B.

The District's screening and selection procedures shall be consistent with all the requirements set forth in Section 53024 of Title 5 of the California Code of Regulations. Specifically, all screening and selection techniques, including the procedure for developing interview questions, and the selection process as a whole, shall be:

- Based solely on job-related criteria;
- Designed to ensure that for all faculty and administrative positions and as appropriate
  for all other positions (including classified positions), meaningful consideration is
  given to the extent to which applicants demonstrate a sensitivity to and understanding
  of the diverse academic, socioeconomic, cultural, disability, gender identity, sexual
  orientation, and ethnic backgrounds of community college students;
- Designed to avoid an adverse impact, as defined in Section 53001 (a) of Title 5 of the California Code of Regulations and monitored by means consistent with this section to detect and address any adverse impact which occurs for any specific group;
- Provided to the President/Chief Executive Officer upon request;

#### Plan Component 11: Determining Underrepresented Groups within Job Categories

Reference Title 5 § 53003, 53006, 53023, and 53024

The District, through its Office of Human Resources, shall annually collect employee demographic data and shall monitor applicants for employment on an ongoing basis in order to evaluate the implementation of its Equal Employment Opportunity Plan and to provide data needed for the longitudinal analysis required by Sections 53003, 53006, 53023, and 53024 of Title 5 of the California Code of Regulations. The District shall annually report to the Compton Community College Board of Trustees and California Community College Chancellor's Office (as required), in a manner prescribed by the Chancellor, this data for employees of the District.

For purposes of the data collection and reporting required under this section, each applicant or employee shall be afforded the opportunity to identify his or her their gender, ethnic group identification and, if applicable, their his or her disability status. A person may designate multiple ethnic groups with which he or she they identifyies but shall be counted in only one ethnic group for reporting purposes. Consistent with all applicable federal, state, and local laws, the District may collect additional data as needed to determine underrepresentation in these or other protected areas. See Appendix B.

Annually, or more often if deemed necessary by the Vice President of Human Resources or <a href="https://hextheir">his/hextheir</a> designee, the Office of Human Resources shall review the data to determine if significant underrepresentation of a monitored group may be the result of non-job-related factors in the employment process. The analysis used in the review shall include, but need not be limited to:

- Longitudinal analysis of data job applicants to identify whether over multiple job searches, a monitored group is disproportionately failing to move from the initial applicant pool to the qualified applicant pool;
- Analysis of data regarding potential job applicants, from public or private resources, which may indicate and help to identify the cause of significant underrepresentation of a monitored group. This data allows for comparison of the percent of a "monitored" group in a job category with their projected representation based on availability in the workforce. Representation below 80% constitutes underrepresentation; and
- Analysis pursuant to Section 53003(c)(7) of Title 5 of the California Code of Regulations to determine whether a group is significantly underrepresented.

# Plan Component 12: Measures to Address Underrepresentation

Reference Title 5 § 53003(c)(10) and 53003(c)(9)

Where the review identifies that underrepresentation of a monitored group may be the result of nonjob-related factors in the employment process, the District shall implement additional measures designed to address the specific area of concern.

Additional measures used to address identified underrepresented groups or adverse impacts shall also include the following:

Review the District's recruitment procedures and identify and implement any additional measure which might reasonably be expected to attract candidates from the significantly underrepresented groups;

Consider various additional means of reducing significant underrepresentation which do not involve taking monitored group status into account and implement any such techniques which are determined to be feasible and potentially effective;

Make availability of disaggregation of data by race/ethnicity a standard option for review by hiring committees:

Determine whether the group is still significantly underrepresented in the category or categories in question after the measures described in (1) and (2) have been in place for a reasonable period of time;

Review each locally established "required," "desired," or "preferred" qualification being used to screen applicants for positions in the job category to determine if it is job-related and consistent with:

Any requirements of all applicable federal, state, and local laws; and

- Qualifications which the Board of Governors has found to be job-related throughout the
  community college system, including the requirement that applicants for academic and
  administrative positions demonstrate sensitivity to the diversity of community college students.
   Consider the implementation of additional measures designed to promote diversity that are
  reasonably calculated to address the area of specific need.
- Continue using qualification standards meeting the requirements of paragraph (4) of this
  section only where no alternative qualification standard is reasonable available which would
  select for the same characteristics, meet the requirements of paragraph (4), and be expected
  to have a less exclusionary effect by removing barriers that could be causing an adverse impact
  on job applicants.

For purposes of this section, "a reasonable period of time" means three years, or such longer period is determined at the local level or as approved by the President/Chief Executive Officer upon the Equal Employment as approved by the President/Chief Executive Officer upon the Equal Employment Opportunity Advisory Committee's request. Nothing in this section shall be construed to prohibit the District from taking any other steps it concludes as necessary to ensure equal employment opportunity and mitigate the causes of any adverse impact<sub>1</sub>, provided that such actions are consistent with the requirements of all applicable laws.

Formatted: Font: 10 pt

Formatted: Font: 10 pt

# Plan Component 13: Strategies for Multiple Methods and Timetable for Implementation Reference Title 5 § 53024.1,

Equal employment opportunity should exist at all levels and in all job categories. Ensuring equal employment opportunity also involves creating an environment that fosters cooperation, acceptance, democracy, and free expression of ideas and is welcoming to men and women, persons with disabilities, and individuals from all ethnic and other groups protected from discrimination. Having a campus that has a culture of inclusion baked into its core operating principles and lives the principles of diversity and multiculturalism facilitates the ability to ensure a good faith effort in this plan's implementation. Institutionalizing a well-developed, well-funded, well-communicated and fully supported plan by District leadership, that has campus wide buy-in, is of substantial value.

#### Year 1 (23-24)

#### Pre-Hiring

Pre-Hiring		
Implementation	Who/When	Effective Metrics and Review
1.1 Seek subject matter experts	Director of Diversity,	Demonstrate a 20% increase in
to provide well designed	Compliance and Title IX in	diverse employee participation
campus-wide training Title 5	consultation with President's	on hiring committees.
hiring/recruitment regulations	Cabinet and the EEO	Endeavor to have 1-3
and Equal Employment	Committee.	individuals from each
Representative (EER) program,	By Summer 2024	employee group to serve as an
to diversify participation and		EER on hiring committees.
expertise on hiring		
committees.		
1.2 Consult with EEO	Director of Diversity,	Solicitation of EEO Committee
Committee, CCLC and other	Compliance and Title IX	input and conclude Board
colleges to develop and	B <del>y Fall 2023</del>	adoption of revised
update the CCCD EEO		policy/regulation.
<del>policy/administrative</del>		
regulation 3420.		
1.24-Disseminate Results of	Director of Diversity,	Conduct campus
Student and Employee NACCC	Compliance and Title IX	conversations, identify key
Survey Outcomes	By Spring 2024	movers, align program goals
		with results, prioritize actions.
1.35 In partnership with the	President/CEO, Director of	Have Ccompletion of ed the
USC Race and Equity Center,	Professional Development and	first cohort of the Academy.
develop and conduct a	Director of Diversity,	Provide evaluation to
Compton College Faculty	Compliance and Title IX	participants and set up
Preparation Academy to	By Fall 2024	methods to gather analytics on
facilitate opportunities for		for level of satisfaction and
former community college		impact on career goalssuccess
students interested in teaching		metrics forpost the -Academy.
at a California Community		Metrics can also consider
College.		whether the cohort includes
		participants from
		underrepresented employee
		groups.

1.6 Collaborate with the Equal Employment Opportunity Commission (EEOC) to present to the campus on best practices in hiring and demystify the process of developing inclusive interview questions, etc.	Director of Diversity, Compliance and Title IX By Fall 2023	Promote the PD event campus- wide and secure attendance of a diverse group of campus stakeholders for the event spur a renewed interest and comfortability with supporting the District by serving on hiring committees.
1.7 Take a target approach to adding to the list of organizations we distribute the EEO Plan to focus on cultivating meaningful collaborations to support employee referrals among groups determined to be underrepresented at Compton College: Women in Tech and Skilled Trades, Men in Clerical Roles, and of LGBTQ and Asian/Pacific Islanders in all employee categories.	Director of Diversity, Compliance and Title IX and Human Resources Manager By Summer 2024	Analyze current practices, set a baseline based on EEO Plan metrics, create a desired growth metric, and determine an effective assessment tool, including timeline intervals to determine progress.
1.41.8 Board of Trustees to receive training on elimination of bias in hiring and employment.	Director of Diversity, Compliance and Title IX and Human Resources Manager By Summer pring 2024	Secure the date and modality of this training, provide training, establish an ongoing schedule of training for each election cycle.

Hiring

Implementation	Who/When	Effective Metrics and Review		
1.59 Create methodology	Director of Diversity,	Create a structured process for		
around updating job	Compliance and Title IX and	reviewing job descriptions		
descriptions and job	Human Resources Manager	from an equity and diversity		
announcements in a compliant	By Summer 2024	lens to promote inclusion		
and effective way.		through MQ and desired		
		qualifications criteria.		
1.10 Collaborate with the	Director of Special Resource	Analyze current practices,		
Director of the Special	Center, the Director of	create a metric to gather		
Resource Center to create	Diversity, Compliance and	feedback and assess ways to		
meaningful infrastructures to	Title IX	implement universal design		
support the accessibility and	By Summer 2024	into recruitment materials/		
inclusiveness of our application		processes.		
and hiring processes.				

# Post-Hiring

Implementation	Who/When	Effective Metrics and Review
1.611 Conduct surveys of	Human Resources Manager	Create a metric to gather
applicants to identify barriers	By Summer 2024	feedback and assess ways to
and/or areas for improvement.		implement suggested changes

18

Board Approved First Read: March February 2024

		into current Human Resources
		applicant systems and future
		PD events (as necessary).
1.72.4 Conduct survey of all	Director of Diversity,	Develop measurement
current employees to receive	Compliance and Title IX and	methods to gauge outcomes
feedback on Human Resources	Human Resources Manager	and effective change
Operations.	By Spring 20245	management strategies as
_		needed.
1.810 Review the EEO Data	Human Resources Manager	Provide data analysis of the 7
Modules in the Vision Resource	By Summer 2024 Director of	job categories within Appendix
Center to support data analysis	Diversity, Compliance and	B and determine if there is
and reports to determine	Title IX	underrepresentation. Based on
underrepresentation. 1.13	<u>Summer 2024</u>	outcomes develop strategies to
Conduct New Employee		address any
Welcome Trainings that		underrepresentation. Continue
include: Personalized		to monitor outcomes related to
Welcome Emails, Orientation		participant feedback on level
Program(s), Campus Tour(s),		of preparedness and setting
Welcome Packages with		them up for success. Develop
access to resources on topics		measurement methods to
such as health and welfare		gauge impact of efforts on
benefits, IT support, School		retention and employee
First services, parking permits.		performance.

# Year 2 (24-25)

# Pre-Hiring

Implementation	Who/When	Effective Metrics and Review
2.1 Take a focused approach to	Director of Diversity,	Analyze current job
adding to the list of	Compliance and Title IX and	advertising practices, continue
organizations we distribute the	<b>Human Resources Manager</b>	to collect data from applicants
EEO Plan to focus on	By Summer 2025 Director of	on where they heard about the
cultivating meaningful	Diversity, Compliance and	job, set a baseline based on
collaborations to support	Title IX and Human Resources	current responses, create a
employee referrals among	Manager	desired growth metric, and
groups determined to be	By Summer 2026	develop an effective
underrepresented at Compton		assessment tool along with
College: Women in Tech and		intervals to assess
Skilled Trades, Men in Clerical		progress.Analyze progress
Roles, Latinx in Faculty and of		and impact based on EEO
LGBTQ and Asian/Pacific		Plan metrics and established
Islanders in all employee		baseline to determine
categories.		outcomes, make any
2.1 Assess outcomes of		necessary adjustments, and
advertising jobs via		
diversity oriented channels		continue to assess per
adding to the list of		established timeline.
organizations we distribute		
the EEO Plan to and the		
impact of employee		

Formatted: Font: Bold

referrals in groups		
<del>determined to be</del>		
underrepresented: Women		
in Tech and Skilled Trades,		
Men in Clerical Roles, and		
of LGBTQ and Asian/Pacific		
Islanders in all employee		
groups/categories.		
2.2 Board of Trustees to	Director of Diversity,	Secure the date and modality of
receive training on elimination	Compliance and Title IX and	this training, provide the
of bias in hiring and	Human Resources Manager	training, establish an ongoing
employment.	By Fall 2025	schedule of training for each
		election cycle.
2.2 Collaborate with the	Director of Special Resource	Analyze current practices,
Director of the Special	Center, the Director of	create a metric to gather
Resource Center to create	Diversity, Compliance and	feedback and assess ways to
meaningful infrastructures to	Title IX	implement universal design
support the accessibility and	By Summer 2025	into recruitment materials/
inclusiveness of our application		processes.
and hiring processes.		

# Hiring

Implementation	Who/When	Effective Metrics and Review
2.33 Ensure deliverables	Director of Diversity,	Revisit the success intervals
specific to recruitment and	Compliance and Title IX and	and timelines developed in the
hiring functionality in current	Human Resources Manager	most recent plan document and
Succession Plan are reviewed,	By Spring 2025	serve as a reinforcement to
implemented, and evaluated.		implementation of
		recommendations. Support any
		necessary adjustments to meet
		or exceed current or revised
		goals within this plan.

# Post-Hiring

Implementation	Who/When	Effective Metrics and Review
2.41. 12 Collect employee turnover data, develop a process to analyze and interpret applicability of data.	Director of Diversity, Compliance and Title IX and Human Resources Manager By Spring 20254	Work with President's Cabinet to develop measurable metrics for further analysis/discussion.
2.55 Analyze process for handling complaints (i.e. discrimination/accessibility, etc.) to facilitate ease of process, transparent, trackable approach to resolution and ongoing management.	Dean of Athletics and Student Support Services, the Director of Special Resource Center, the Director of Diversity, Compliance and Title IX By Fall 2024	Discuss ways to leverage existing technologies to digitize processes. Seek the development of a process for training new employees with institutional

		role/responsibility for these
		tasks on processes.
2.6 Collect employee turnover	Director of Diversity,	Begin the analyses of data and
data, develop a process to	Compliance and Title IX and	determine methods to address
analyze data.	Human Resources Manager	turnover rates.
	By Spring 2025	

# Year 3 (25-26)

# Pre-Hiring

Implementation	Who/When	Effective Metrics and Review
3.11.3 Review college website,	Director of Diversity,	Initiate review of web analytics
publications/marketing tools	Compliance and Title IX in	and best practices at initial
for diversity/inclusivity in	consultation with the Director,	implementation and review at 1
images, pictures, graphics, and	Community Relations/	year mark to determine an
text.	Webmaster	increase in website
	By Spring 202 <u>5</u> 4	traffic/resource utilization.
3.21 Research blind paper	Director of Diversity,	Analyze system configuration,
screening in iGreentree for	Compliance and Title IX and	develop process to consider
Faculty and Administrator	Human Resources Manager	for implementation, and based
positions.	By Summer 2026	upon EEO Plan metrics
		establish baseline and
		determine desired outcomes,
		and consider project timeline.

# Hiring

Implementation	Who/When	Effective Metrics and Review
3.32 Leverage web	Director of Diversity,	Develop, pilot and launch
technologies, resources and	Compliance and Title IX in	web pages or content that
information Enhance the	consultation with the Director	previously did not exist
existing DEIA webpage #to	of Community Relations and	within the DEIA webpage.
demonstrate support a more	the Webmaster/Social Media	Create an assessment tool for
a-welcoming, inclusive	Coordinator	<del>campus stakeholders to</del>
culture that promotes a	By Spring 2026	<del>provide feedback. Create</del>
commitment and sensitivity		Use web analytics process
with a focus on to		and determine goals into
underrepresented groups		measure current number of
such as those individuals who		visitors to determine a
identify as members of the		current baseline on webpage
LGBTQ+, Veteran and		traffic and monitor for a 20%
Dis <u>ABLE</u> abled communities		increase to the page within 1
		academic year. page and use
		of resources listed.
		Determine a % increase
		measurement goal, in both
		student and employee
		groups, who self identify in
		this communities. Create an
		assessment tool linked to the
		DEIA page after updates are

91

Board Approved First Read: March February 2024

made to solicit feedback.
Monitor and implement
feedback in an effort to
meet/exceed the 20%
increase in visitors goal.
 ·

# Post-Hiring

Implementation	Who/When	Effective Metrics and Review
3.43 Seek members of District	Director of Diversity,	Develop a process for
staff to mentor new hires in	Compliance and Title IX and	becoming and assignment of
key areas with emphasis on	Human Resources Manager	mentors. Seek 1-5
EEO and diversity	By Spring 2026	participants in each
enhancement.		employee classification to
		assign to new hires.
3.4 Utilize the data related to	Director of Diversity,	Create a metric to capture
complaint types in this plan to	Compliance and Title IX and	this data and appropriate
inform professional	Human Resources Manager	platforms for communication
development	By Spring 2026	with decision makers/key
activities/events to seek		stakeholders.
<del>proactive tools and</del>		
collaborative problem		
solving methods into		
related/impacted campus		
operations.		

### Plan Component 14: Annual Review and Board Action by Compton Community College District's Board of Trustees

An annual report at a regular meeting of the Compton College Board of Trustees to demonstrate progress toward the multiple measures outlined in component 13, request for review, assessment, recommendations (as needed), and action to approve this plan as an action item is required. This review will comprise Multiple Methods certifications. The State Chancellor's Office shall be notified as required of any recommendations from the Board of Trustees to make satisfactory progress to component 13. These requirements shall occur in a timely fashion on the annual certification form provided by the CCCCO for this purpose. With each of the following requirements of Title 5:

- Reviewed and assessed progress towards meeting EEO program as set forth in Title 5 section 53024.2.; Districts must conduct longitudinal analysis of district employment trends.
- 2) Updated, as needed, to ensure satisfactory progress of component 13 of the District's EEO Plan; should EEO plan goals not be met, a district must adopt revisions specifying efforts it will make to meet those goals.
- 3) Investigated and appropriately responded to formal harassment and discrimination complaints filed pursuant to Title 5 (commencing with Section 59300), and
- 4) Expended Equal Employment Opportunity funds in accordance with the purposes set forth in subdivision (c) of Title 5 section 53030.

### Appendix A: EEO Plan Annual Community Organizations Distribution List

A Black Education Network (ABEN) P.O. Box 3134 San Jose, CA 95156 408-977-4188 www.aben4ace.org

American Association of Hispanics in Higher Education, Inc.

1120 S. Cady Mall, 2<sub>nd</sub> Floor, Suite A207E Tempe, AZ 85297-6303

American Civil Liberties Union ACLU Pasadena – Foothills Chapter 1313 West Eighth Street Los Angeles, CA 90017 213-977-9500 chap-pasadena@aclusocal.orgz Formatted: Font: +Body (Rockwell)

Formatted: Font: +Body (Rockwell)

Asian Pacific American Network (APAN) 231 East 3<sup>rd</sup> Street Suite G104 Los Angeles, CA 90013 213-473-3030 www.apanet.org/about.html

Asian Pacific Americans in Higher Education (APAHE) LinkedIn Group https://www.linkedin.com/groups/4309232/

California Community Colleges Registry registry@yosemite.edu

Center for Asian Americans United for Self-Empowerment 260 South Los Robles Ave. #115 Pasadena, CA 91101 626-356-9838 info@causeusa.org

Diverse: Issues in Higher Education 10520 Warwick Avenue, Suite B-8 Fairfax, VA 22030-3136 800-783-3199 or 703-385-2981 www.diverseeducation.com

Greater Los Angeles African American Chamber of Commerce 5120 W. Goldleaf Circle, Suite 230
Los Angeles, California 90056
323-292-1297
info@glaaac.org
Japanese American Citizens League
Pacific Southwest Regional Office
244 South San Pedro Street, Suite #409
Los Angeles, CA 90012
213-626-4471
www.jacl.org

Japanese American Cultural & Community Center 244 S. San Pedro Street Los Angeles, CA 90012 213-628-2725 www.jaccc.org

League of Women Voters Los Angeles County

24

3333 Wilshire Boulevard Suite 803 Los Angeles, CA 90010-4108 (213) 368-1616 info@lwvlosangeles.org

LGBT Center LA Anita May Rosenstein Campus 1118 N. McCadden Place Los Angeles, CA 90038 323-993-7400

Los Angeles County African American Employees Association P.O. Box 91851
Los Angeles, CA 90009
admin@lacaaea.org

Mexican American Legal Defense & Education Fund 634 S. Spring Street Suite 1100 Los Angeles, CA 90013 213-629-2512 info@MALDEF.org

Mexican American Women's National Association (MANA) 1140 19<sup>th</sup> Street NW, Suite #550 Washington, DC 20036 202-525-5113 www.hermana.org

Asian Pacific Islander American Public Affairs (APAPA) 4000 Truxel Rd, Suite 3
Sacramento, CA 95834
Phone: 916.928.9988
info@apapa.org

Asian Pacific Islander American Public Affairs (APAPA) 4000 Truxel Rd, Suite 3
Sacramento, CA 95834
Phone: 916.928.9988
info@apapa.org

National Association for the Advancement of Colored People (NAACP)

Compton Branch P.O. Box 731 Compton, CA 90223 310-763-2002

National Association for Equal Justice in America (NAEJA) P.O. Box 663 Compton, CA 90223

#### **National Association of Hispanic Nurses**

1500 Sunday Drive, Suite 102 Raleigh, NC 27607 (919) 573-5443

National Center for Lesbian Rights (NCLR) NCLR National Office 870 Market Street, Suite 370 San Francisco, 94102 415-392-6257 www.nclrights.org

National Congress of American Indians (NCAI) 1516 P. Street, NW Washington, DC 20005 202-466-7767 http://ncai.org

National Federation of Filipino American Associations (NFFAA) 1322 18<sup>th</sup> Street NW Washington, DC 20036-1803 202-803-1353 http://naffaa.org

National Organization for Women (NOW) 1100 H Street NW, Suite 300 Washington, DC 20005 202-628-8669 (628-8now) www.now.org

National Urban League 80 Pine Street, 9<sup>th</sup> Floor New York, NY 10005

26

Board Approved First Read: March February 2024

Formatted: Font: +Body (Rockwell)

212-558-5300

www.nul.iamempowered.com

North County African American Women's Association (NCAAWA) 4140 Oceanside Blvd. Suite #159
Oceanside, CA 92056
760-978-6534
www.ncaawa.org
North County African American Women's Association (NCAAWA) 4140 Oceanside Blvd. Suite #159
Oceanside, CA 92056
760-978-6534
www.ncaawa.org

Office of Samoan Affairs 454 East Carson Plaza Drive Carson, CA 90746 310-538-0555 info@officeofsamoanaffairs.org

Orange County Asian and Pacific Islander Community Alliance (OCAPICA) 12912 Brookhurst Street
Garden Grove, CA 92840
714-636-9095
http://www.ocapica.org

Southern California Regional Occupation Center 2300 Crenshaw Blvd.
Torrance, CA 90501
310-224-4200
info@scroc.k12.ca.us

The Campaign for College Opportunity 1149 S. Hill Street, Suite 925 Los Angeles, CA 90015 213-744-9434 katrina@collegecampaign.org

#### <u>UnidosUS</u>

1126 16th Street, NW Suite 600 Washington, DC 20036 (202) 785-1670 Formatted: Font: +Body (Rockwell)

27

United Way of Greater Los Angeles 1150 S. Olive Street, Suite T500 Los Angeles, CA 90015 213-808-6220 info@unitedwayla.org

University of Southern California Race and Equity Center 3470 Trousdale Parkway, WPH 1103 Los Angeles, CA 90089 213-821-6888

University of Southern California Center for Urban Education 3470 Trousdale Parkway, WPH 702 Los Angeles, CA 90089 213-740-5202 race@usc.edu

Women's Bureau
Office of the Secretary US Department of Labor
200 Constitution Avenue, NW
Washington, DC 20210
202-693-6710
www.dolgov/wb

### Appendix B: Compton College Employee Analysis Report 2023

### Fall 2019 — Fall 2022



#### Introduction

This report provides an analysis of the trends in employment demographics at Compton College between Fall 2019 and Fall 2022. Results are discussed in terms of employee classification, gender, ethnicity, and age group. In addition to a four-year trend analysis, the report provides a detailed examination of key components of the Fall 2022 composition of staff. The California Community Colleges Chancellor's Office (CCCCO) Management Information Systems (MIS) data was used to produce information for this report. CCCCO MIS data is provided according to the following employee groups:

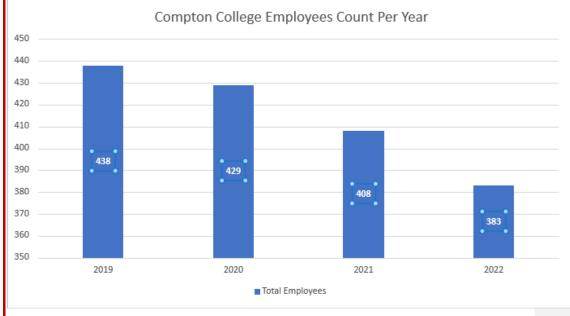
- 1) Educational Administrator
- 2) Full-Time Faculty and Other Instructional Staff ("Academic, Tenured/Tenure Track"; includes instructors, counselors and librarians)
- 3) Part-Time/Temporary Faculty and Other Instructional Staff ("Academic, Temporary")
- 4) Classified Staff

The Appendices provide tables showing the number and percentage of employees, categorized by different demographic variables, across the four Fall terms (Fall 2019 through Fall 2022).

### Compton College Employee Population & Classification

As of Fall 2022, there were a total of 383 employees. This is a significant decrease from 438 employees in Fall 2019 (see Figure 1). The impact of the 2020 Covid-19 pandemic on the California Community College system, and its traditional delivery of educational services in a predominant brick-and-mortar model, resulted in the need to pivot by leveraging technology, developing innovative approaches to accessibility, and providing digitized wellness resources for employees, in order to sustain operations and services through the uncertainty that resulted from the pandemic. A phenomenon known as the "great resignation" resulted in employees across multiple sectors coming to the realization that they weren't happy with their jobs during the pandemic. Data has shown that during the pandemic the available workforce preferred fully remote work, were not satisfied with their work environment, the industry they were in, or their work-life balance, and many left their jobs during, as well as in the period following, the pandemic. Here at Compton College, we were not immune to the impacts of Covid-19 on the workforce, statistically we have yet to regain the number of employees that existed prepandemic. (see Figure 1)

Figure 1. Trends in Total Number of Compton College Employees



30

As of Fall 2022, the largest employee group at Compton College is the "Classified" category. The next-largest group is the "Academic, Temporary" (Part-Time Faculty) category. Administrators make up the smallest group of employees. The trend in distribution of employee groups indicates that the number of employees within each group was relatively stable up until the impact of the 2020 Covid-19 pandemic when enrollment decreases resulted in less course offerings and a decrease in part-time faculty employees. Conversely, throughout the pandemic the reinforced role of Classified Employees in sustaining services as essential workers, maintaining student services and increasing basic needs for our students resulted in the largest Compton College employee group being that of Classified Professionals (see Figure 2).

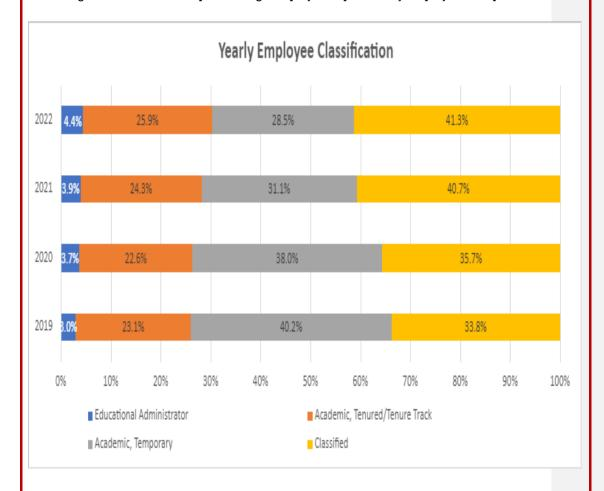
Figure 2. Trends in Distribution of Compton College Employee Groups



31

In Fall 2022, nearly half of Compton College employees were Classified Professionals (41%), followed by Part-Time Faculty (28%), Full-Time Faculty (25%) and Administrators (4%) (see Figure 3).

Figure 3. Trends of Compton College Employee Population by Employee Group

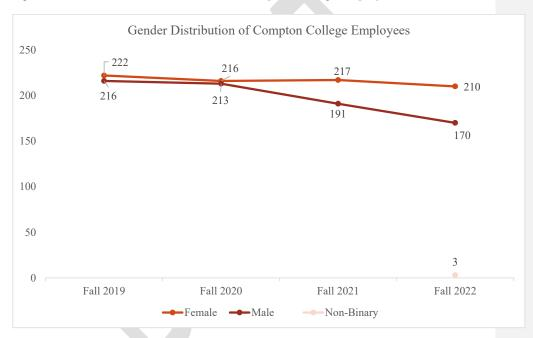


32

### Gender Distribution of Compton College Employees

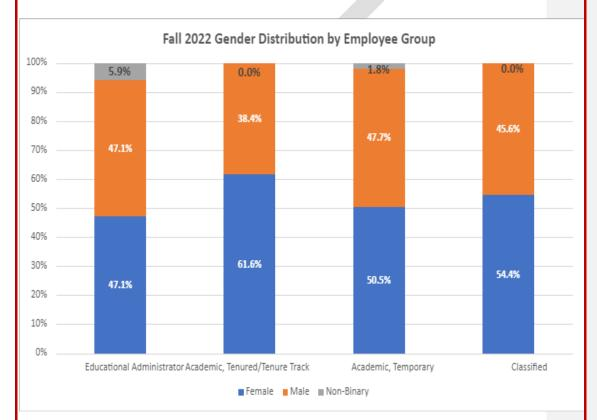
Over the four-year period for all employee groups there was a higher percentage of female employees than male employees. From Fall 2019 to Fall 2022 there was a decrease in the number of female employees, and simultaneously the number of male employees decreased. Therefore, the number of female employees remained predominant. Further, in 2021 a non-binary gender category became available for self-identification by employees, and by 2022 there were employees who identified in this gender category at Compton College (see Figure 4).

Figure 4. Trends in Gender Distribution of Compton College Employees



In Fall 2022, within the employee classifications, the % of female employees were highest among Full-Time Faculty (61%) and Classified Professionals (54%). Although the administration had the highest % of employees identified as non-binary (5.9%), the Part-Time Faculty had the highest number of employees identifying as non-binary (2) (see Figure 5).

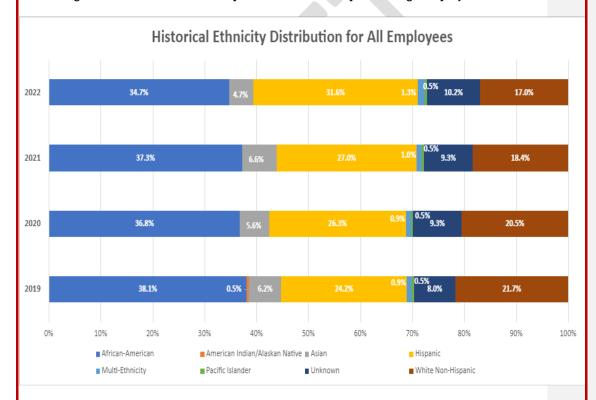
Figure 5. Fall 2022 Gender Distribution of Compton College Employees



### Ethnic Group Distribution of Compton College Employees

Non-White ethnic groups consistently comprised at least 78% of Compton College's employee population in the past four Fall terms. African American/Black employees were the largest ethnic group of employees, followed by Latinx employees and White employees. In the last 2 years, there has been an increase of Latinx employees, and a slight increase in those who identified as multi-ethnicities. Also, there was a decrease in Asian and White employees for the same 2-year period (see Figure 6).

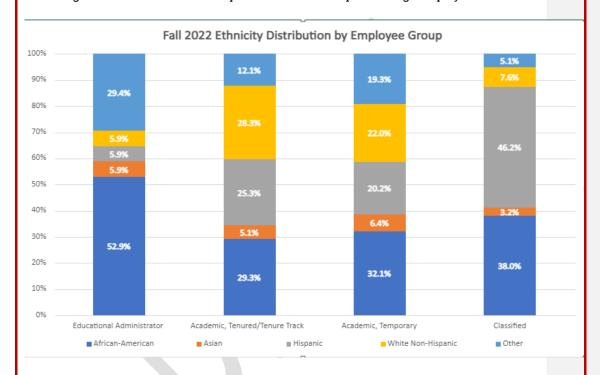
Figure 6. Trends in Ethnic Group Distribution of Compton College Employees



35

African American/Black employees comprise the largest ethnic group for all employee classifications except Classified Professionals, where Latinx represent nearly half of the group (46%). The proportion of each ethnic group tends to differ from the overall proportions for Fall 2019, and this difference varies by employment category (see Figure 7).

Figure 7. Fall 2022 Ethnic Group Distribution of Compton College Employees

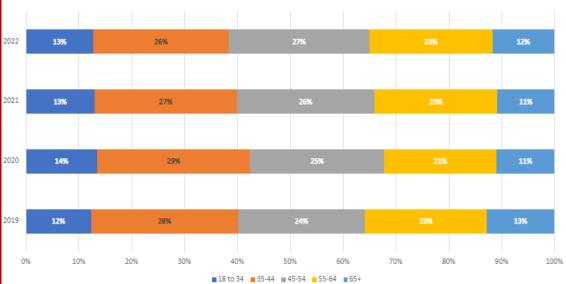


### Age Distribution of Compton College Employees

Compton College employees have remained predominantly within the 35 to 64-year-old age groups since Fall 2019 to the present (see Figure 8).

Figure 8. Trends in Age Distribution of Compton College Employees

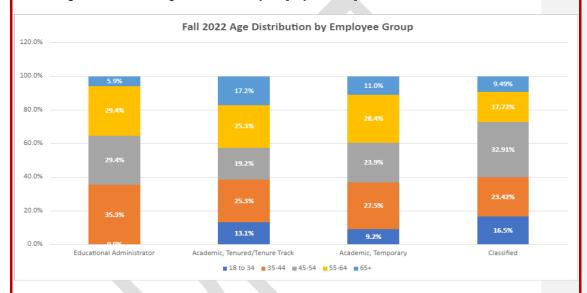




37

The distribution of employee age groups during the Fall 2022 term indicates that most employees are between 35 and 64 years of age, collectively representing 76% of Compton College's employee population. Each of these age groups (i.e., 35-44, 45-54, and 55-64) are relatively evenly distributed in comparison to each other. Although the overall ratios of each age group are closely reflected within some employment categories, such as Full-Time Faculty and Classified Professionals, there are certain employment categories with more disproportionate ratios of the listed age groups, such as Administration. (see Figure 9)

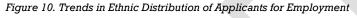
Figure 9. Fall 2022 Age Distribution by Employee Group

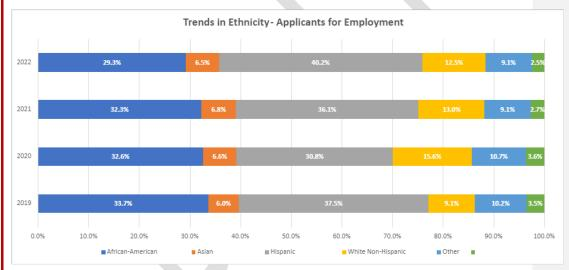


### Ethnic Group and Gender Distribution of Compton College Applicants

Data of significance in the development of the multiple methods in Component 13 has been analyzed and included for reference in this appendix. To effectively address underrepresentation while considering the pre-hire, hire and post-hire aspects of the process, analyses of applicant data has proven to be essential.

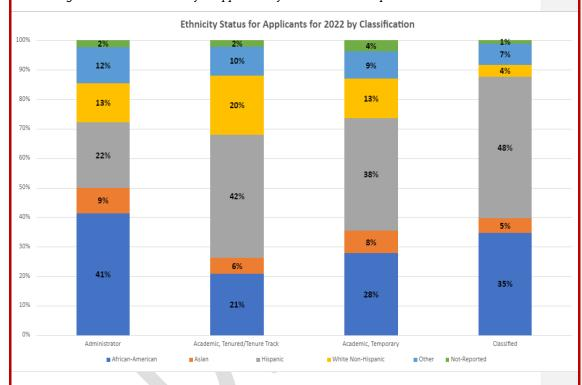
The overall ethnicity trends of applicants for employment being at or above 70% during a four-year period demonstrates that we continue to attract applicants that are largely diverse. In Fall 2022, our Hispanic applicants increased and took over as the largest applicant group (40%), with African American/Black being the second largest applicant group (29%) (see Figure 10).





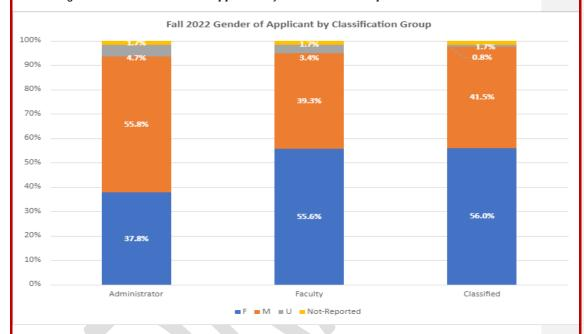
In Fall 2022, Latinx applicants represented the largest group for all Classified Professional positions (48%) and the majority for all classifications other than Administrators (22%), Administration had more African American/Black applicants (41%). All applicant groups had high levels of diversity composition within them (see Figure 11).

Figure 11. Fall 2022 Ethnicity of Applicants by Classification Group



In Fall 2022, female applicants represented the largest group for all Faculty (55%) and Classified Professional (56%) positions, Administration had more male applicants (55%). All employee groups had applicants that identified as non-binary (see Figure 12).

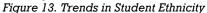
Figure 12. Fall 2022 Gender of Applicants by Classification Group

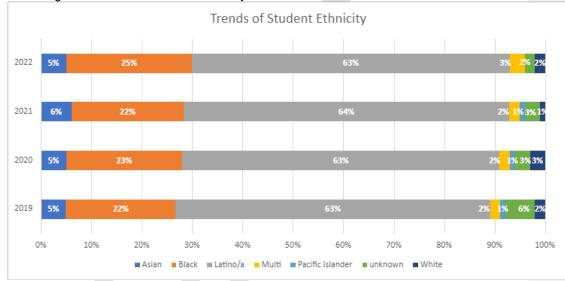




### Trends in Ethnic Group Distribution of Compton College Students

Compton College strives to align our employee demographics with that of our student body. Students benefit from having instructors who look like them and represent the diversity of the community in which they live and work. The chart below identifies ethnicity trends in our student body over the four-year period of 2019-2022. Our student's ethnicity has remained relatively consistent being predominantly Hispanic/Latinx, being within the 60 percentiles during this period (see Figure 13).

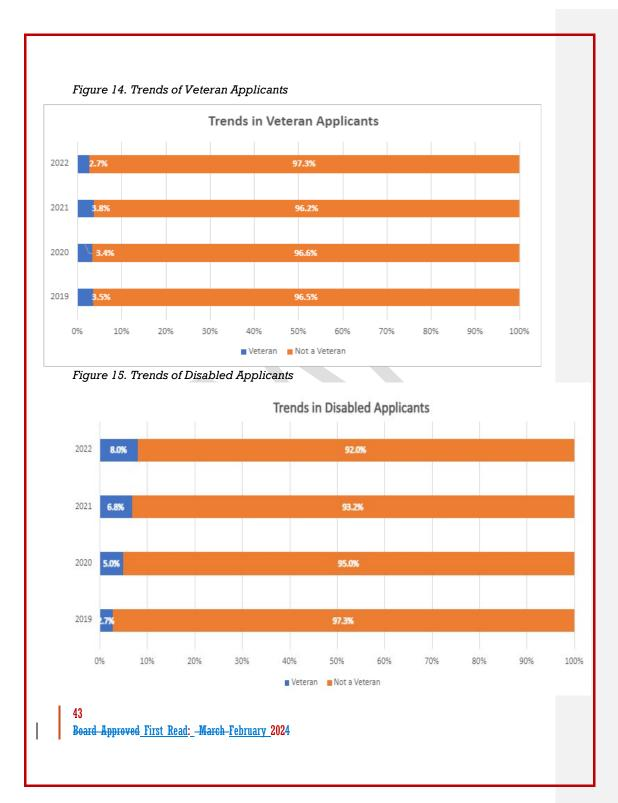




### Applicant Trends in Veteran and Disability Status

Compton College continues to have applicants who self-identify as veterans (see Figure 14) and disabled (see Figure 15).

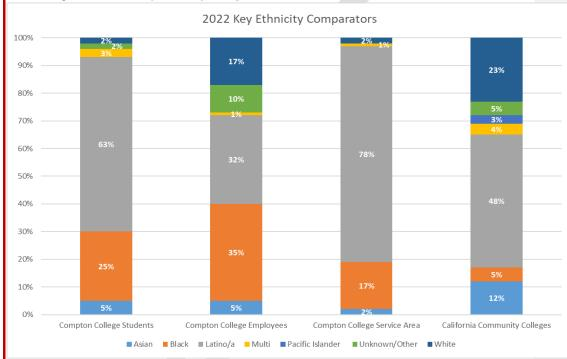
Although not currently part of the multiple methods measurements in Component 13, this data is included in this plan for reference to demonstrate that analysis has taken place and will continue to be a focus of our pre-hiring/hiring analyses by the District. This data also presents the opportunity to continue efforts to attract individuals from these underrepresented groups through focused marketing, accommodating applicant accessibility needs and maintaining a welcoming, supportive working environment.



### Key Comparators for EEO Analyses

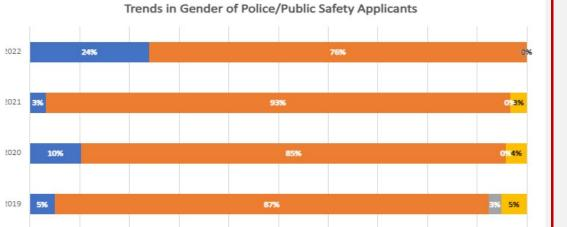
Creating and supporting inroads for engagement is critical to planning to address underrepresentation, our ongoing EEO planning, and the multiple methods analyses. The consideration of ethnicity data from key comparators to our students and workforce, such as the City of Compton and California Community Colleges overall will serve as a tool for prehiring/recruitment (see Figure 16).

Figure 16. 2022 Key Ethnicity Comparators



Figures 17-21 are the data referenced in the multiple methods outlined in Component 13 related the addressing of underrepresentation in the applicants for positions at Compton College as indicated.

Figure 17. Trends in Gender of Applicants for Police/Public Safety



50%

■ Female ■ Male ■ Uknown ■ Not Reported

60%

70%

80%

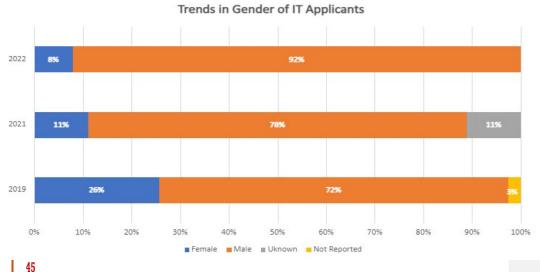
90%

100%

Figure 18. Trends in Gender of Applicants for Information Technology

40%

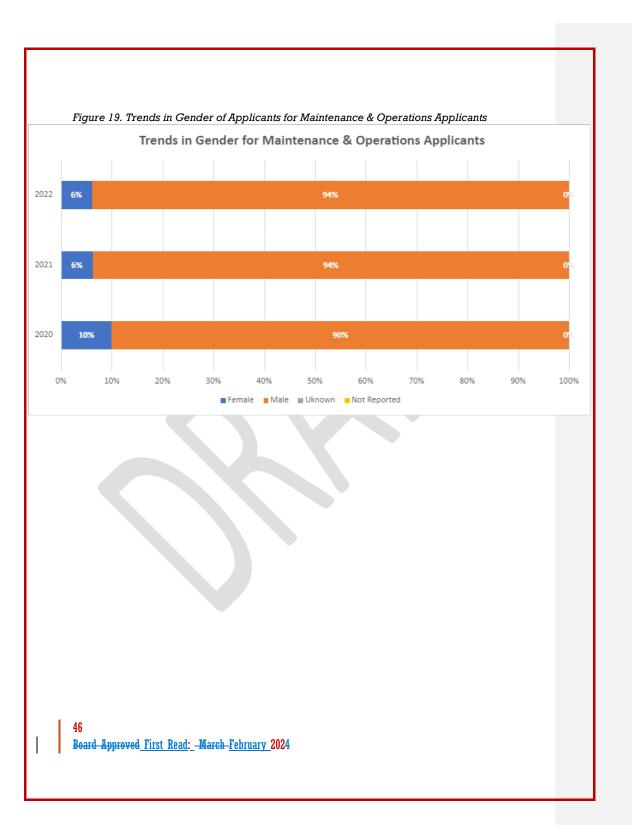
30%



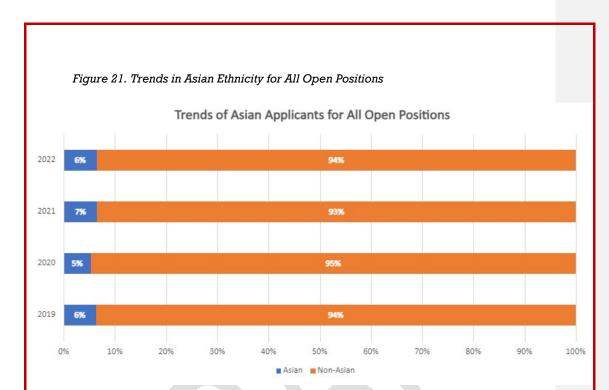
Board Approved First Read: -March-February 2024

10%

20%







### Employee Demographic Trend Tables, Fall 2019 - Fall 2022

Table 1. Compton Employee Trends by Number and % Within Employee Group

	Fall 2019		Fc	Fall 2020		Fall 2021		all 2022
	n	%	n	%	n	%	n	%
Educational Administrator	13	2.97 %	16	3.73 %	16	3.92 %	17	4.44 %
Academic, Tenured/Tenure Track	101	23.06 %	97	22.61 %	99	24.26 %	99	25.85 %
Academic, Temporary	<mark>176</mark>	40.18 %	163	38.00 %	127	31.13 %	109	28.46 %
Classified	148	33.79 %	153	35.66 %	166	40.69 %	<mark>158</mark>	41.25 %
Total	438		429		408		383	

48

Table 2. Compton Employee Trends by Gender Group

	Fall 2019	Fall 2020	Fall 2021	Fall 2022
Male	216	213	191	170
Female	<mark>222</mark>	<mark>216</mark>	<mark>217</mark>	<mark>210</mark>
Non-Binary	0	0	0	3
Total	438	429	408	383

Table 3. Compton Employee Trends by Ethnicity Group \*Other includes American Indian/Alaskan Native, Pacific Islander, Multi-Ethnic, and Unknown.

	Fall 2019	Fall 2020	Fall 2021	Fall 2022
African American/Black	<mark>37%</mark>	<mark>57%</mark>	<mark>37%</mark>	<mark>35%</mark>
Asian	6%	6%	7%	5%
Latinx	24%	26%	27%	32%
White Non-Hispanic	23%	21%	18%	17%
Other*	8%	11%	9%	12%
Employee Total	438	429	408	383

Table 4. Compton Employee Trends by Age Group

	Fall 2019	Fall 2020	Fall 2021	Fall 2022
Ages 18-34	12%	14%	13%	13%
Ages 35-44	<mark>28%</mark>	<mark>29%</mark>	<mark>27%</mark>	26%
Ages 45-54	24%	25%	26%	<mark>27%</mark>
Ages 55-64	23%	21%	23%	23%
Ages 65 and up	13%	11%	11%	12%

#### Conclusion

Historically Compton College has maintained a workforce that is largely diverse and closely aligns with the diverse composition of our student body. Over the past four years, the District's employees have been represented within the 90 percentile by people of color. Although the largest ethnicity represented in our workforce is African American/Black, and the students are predominantly Hispanic, the % of Hispanic employees has increased and become the majority among the Classified Professionals. African American/Black employees consistently comprise the largest ethnic group of employees on campus, while Latinx employees are the second-largest group overall.

Beginning in Fall 2021, Classified Professionals emerged as the largest employee group at the college, comprising close to half of the entire employee population. This group includes classified professionals, confidential employees, and classified management. For the preceding 5-year period, approximately two-thirds of the employee population was comprised of faculty (full and part-time).

Despite a decrease in the overall employee population since fall 2019, Compton College has experienced sporadic growth in diverse representation in certain employee groups. Factors related to the Covid-19 pandemic, such as the great resignation has impacted all employers in the United States. More specifically, the California Community Colleges were impacted by a shifting workforce that according to research sought employers that offer a fully remote work option. This factor only added to existing challenges in obtaining robust/diverse applicant pools, such as other colleges in the immediate geographic area, making it increasingly challenging to attract applicants for open positions and to retain our current employees.

We are proud of the levels of diversity that exist at Compton College when considering the ethnicity statistics amongst our students/employees in comparison to that of our surrounding city and fellow California Community Colleges. Because of the focus on diversity embraced by our Board of Trustees and President/CEO, and cultivated throughout the institution, the levels of success achieved in our recruitment and hiring allows for the goals set forth in this plan to focus on addressing underrepresentation in very specific ways: increasing Asian employees in all positions, increasing females in our tech and skilled trades and increasing males in our classified administrative support roles. We will continue to build on our successes and seek to regularly assess our progress through this living document. We are committed to responding to any variance of unconditional belonging here at Compton Community College District through data driven principles and measurable action steps.

### **Application for Equivalency for Current Faculty**

If you do not meet the minimum qualifications for the discipline as stated on the job announcement or the District's list of minimum qualifications, you must complete this form to provide evidence that you have the equivalent qualifications to those stated for a particular discipline in the minimum Qualifications for Faculty and Administrators in California Community Colleges (the "Disciplines List"). In some cases, this means equal to a Master's degree in a discipline or in disciplines for which a Master's degree is not generally available or expected, it means equal to either a degree or a combination of degree and experience. For more information refer to Administration Regulation 7211. It is the employee's responsibility to provide the documentation needed to support the equivalency.

Complete the following form and submit it and all documentation to Human Resources. Once received, Human Resources will notify the President of the Academic Senate and Vice President of Academic Affairs in compliance with AR 7211.

Name:	Arneshia Bryan	nt-Horn				
What d	liscipline are you	ı currently p	oroviding service	e? Medi	ical Terminology	
I am ap	oplying for equiv	valence in w	hich discipline:	Biologi	cal Sciences	
The dis	scipline is in:	BIST _	FACH	_HEPS	_x_STEM _	SSCI Division
	supporting document for equivalency		-	or conside	eration and review	w as part of the
<u>X</u> <u>X</u>	Official Transcr Work experience Specialized Tra Licenses or Cer Awards and/or of Other (specify)	ce/Employm ining (spec tificates (spec	eent (Provide do ify) ecify)		c and/or degrees. ion.)	)
-	lency will be rev	-			-	nderstand that the found to be untrue
Arnesl	hia Bryant-Horn				<b>A</b>	
Print N	lame		_	Signatu	re	
12/04/2	23					
Date						

Equivalency Committee:			
Equivalency Granted	Equivalency D	enied X	
Rationale: Prof. Bryant-Horn has a bachelor's deformal education equivalent to master a minimum of 18 semester graduate ugraduate units only in the Biological S Biology for Prof. Bryant-Horn.	r's degree to teach units in Biology. T	Biology is any ma The committee was	aster's degree with able to identify 12
Gayathri Manikandan on behalf of Dr. Don F		Hiodun Osanyinpeju_	
Signature: Division Chair, Chair	Signatu	re: Dean	
February 22, 2024			
Effective Date			
Academic Senate:	Approve		Deny
Signature: Academic Senate President		Date	
President/CEO:	Approve		Deny
Signature: President/CEO		Date	
Board of Trustees:	Approve		Denv



**NATIONAL ASSESSMENT OF COLLEGIATE CAMPUS CLIMATES** 



NACCC Staff Survey Summary Report
COMPTON COLLEGE

**SPRING 2023 Administration** 

# > CONTENT

> 24 ABOUT THE USC RACE AND EQUITY CENTER

### **NACCC BACKGROUND**

### WHY WE CREATED THE NACCC

Every week, news outlets report on racial incidents on campuses across the United States. At the USC Race and Equity Center, we have developed the NACCC because these issues are so pervasive. The NACCC elicits perspectives in higher education institutions on ways they experience the campus racial climate. NACCC participation signals institutional commitment to understanding racial realities on campus and provides institutional leaders with better information and more data-driven guidance for improving the climate for all members of their community. Having NACCC data will allow institutional leaders to better understand and more strategically address racial problems on campus before they escalate to crises.

### WHAT IS NACCC

The National Assessment of Collegiate Campus Climate (NACCC) is a trio of quantitative national surveys of higher education institutions and is informed by more than a decade of our center's climate work. The NACCC offers web-based survey that includes six content areas essential to understanding racial climate on campus and collects participants' demographic information in order to conduct meaningful data disaggregation. The surveys have been designed specifically for and tested by higher education students, faculty, and staff at community colleges and four-year postsecondary institutions across the country.

Racial Encounters Workplace with Racial Learning and Mattering **NACCC** Literacy Stress **CONTENT AREAS** Appraisals of Impact of Workplace Institutional External **Equity** Commitment **Environments** 

NACCC TOOLS The NACCC team is committed to creating a culture of data transparency and utilizing data to inform existing and potential issues related to DEI. We have developed tools such as the NACCC Data Walk Poster to help campuses to engage in meaningful and educational conversations using their NACCC data. To learn different NACCC tools and ad hoc services offered by NACCC, visit https://sites.google.com/usc.edu/naccctools

### **NACCC DEVELOPMENT & METHODOLOGY**

### **Content Development**

The NACCC survey content is based on more than a decade of the USC Race and Equity Center's qualitative climate studies conducted at colleges and universities across the country. In addition, a content team of race, equity, and inclusion experts from across the United States convened to identify the most salient and timely survey content areas and questions in the field of campus racial climate.

### **Cognitive Interviews**

To develop the NACCC, the survey methodologists conducted one-on-one cognitive interviews with staff of higher education institutions employed at community colleges and four-year institutions across the United States. In these interviews, staff completed the NACCC, thinking aloud as they progressed through the survey. By analyzing the questions asked by respondents as well as any comments and confusion they expressed, the following aspects of the survey were improved substantially: the NACCC content areas, clarity of the survey questions, terminology, response options, and the overall usability of the survey.

### **NACCC Portal**

A customized, one-stop, user-friendly, campus survey administration web portal was built for the NACCC survey. The portal is the hub for data collection and survey distribution via emails. Participating institutions can access the portal to manage their survey distribution and monitor their survey progress.

### **Advisory Panel and Peer Review**

College and university presidents and provosts, campus diversity offices, race and equity content faculty and experts, postsecondary institution membership association directors, institutional researchers, and survey methodologists comprise the NACCC Advisory Panel. This group convenes and consults with NACCC staff on best practices for the content, methodology, and administration of the NACCC survey, as well as the best ways to engage colleges and universities with their specific NACCC results.

### **Pilot Testing**

A select set of community colleges and four-year institutions participated in the pilot test. Pilot testing ensured that the NACCC consists of survey questions that gather quality data (i.e. valid and reliable) through a secure data collection process on campuses. Pilot testing helped to refine the survey questions, as well as improve the utility of the survey results for campus administrators.

### **USC Equity Institutes**

As a complement to NACCC assessment, the USC Race and Equity Center offers the USC Equity Institutes, a professional learning series for campus leaders and faculty members. For more information, visit https://race.usc.edu/college/

### **COMPTON COLLEGE**

## RESPONDENT DEMOGRAPHICS

All COMPTON COLLEGE staff (*N*=217) were invited to participate in the NACCC survey in Spring 2023. In total, 123 staff responded to the survey for a response rate of 56.7%.

\*Respondents who completed at least the Workplace Mattering section of the survey (the first content area section) were included in the report.

Racial/Ethnic Identity			Sexual Orientation		
2 Asian	7 (	(05.7%)	Heterosexual	111	(90.2%)
3 Black	46 (	(37.4%)			
4 White	11 (	(08.9%)	LGBQA+ (lesbian, gay, bisexual, queer, questioning, asexual, pansexual, demisexual, two or more sexual orientations, or an orientation not listed)	12	(09.8%)
5 Hispanic/Latinx	46 (	(37.4%)	•		
8 Native Hawaiian/Pacific Islander	1 (	(00.8%)	Age	21	(17.10/)
o Native Hawahan/1 achie Islandei	- (	(00.070)	18-34		(17.1%)
9 Another group not listed	4 (	(03.3%)	35-44	23	(18.7%)
State of the state		( ,	45-54	39	(31.7%)
10 Two or more races	8 (	(06.5%)	55-64	21	(17.1%)
			65 and older	8	(06.5%)
*Findings are not reported for race/ethnic group	sizes under	five.	Missing	11	(08.9%)
Gender Identity			Years of Service		
			2 years or less	33	(26.8%)
Cisgender Woman	68 (	(55.3%)	3-5 years	30	(24.4%)
			6-10 years	15	(12.2%)
Cisgender Man	40 (	(32.5%)	11-20 years	13	(10.6%)
			21-30 years	19	(15.4%)
Other Gender (transgender, genderfluid, gendergueer, non-binary,	15 (	(12.2%)	More than 30 years	2	(01.6%)
or a gender identity not listed)	15 (	\/U/	Missing	11	(08.9%)

### **COMPTON COLLEGE**

# WORKPLACE MATTERING

### **NACCC CONTENT AREA DESCRIPTION**

NACCC respondents indicate the extent to which they feel they matter at their institutions and also to campus community groups. They indicate how much support they receive from their supervisor/unit leader, how often they experience disrespectful behavior in the workplace, and the degree to which their perspective is valued in workplace decision-making processes.

### Key topics include:

- >> Perceptions of mattering at institution
- >> Level of comfort in engaging in the workplace
- >> Personal sense of well-being
- >> Feelings of support and respect in the workplace



90%

of White staff indicated their perspective is mostly or strongly valued in decision-making processes at the workplace

48%

of staff of color indicated their perspective is mostly or strongly valued in decision-making processes at the workplace

### **KEY GOALS IN THIS CONTENT AREA**

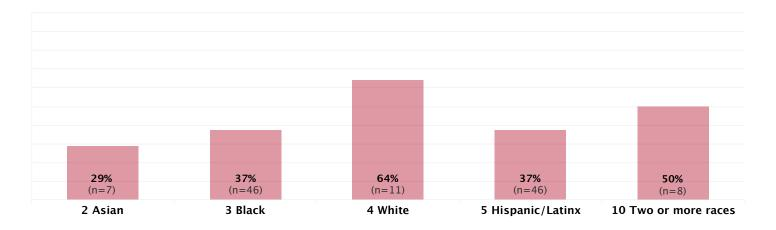
- >> Encourage a culture of support and respect where all staff, regardless of their racial and ethnic background can feel safe and comfortable to engage in their workplace.
- >> Prepare college and university leaders to create a respectful and culturally sustaining environment in which staff, including racially minoritized staff, believe they matter.

In the NACCC survey, mattering is defined as others noticing and caring about what you think, want, and have to say.

<sup>\*</sup>The above figure illustrates only selected results. Please refer to the data tables accompanying this report to view results for all survey items.

### **WORKPLACE MATTERING**

# % of staff who reported they <u>mostly or strongly matter</u> at COMPTON COLLEGE



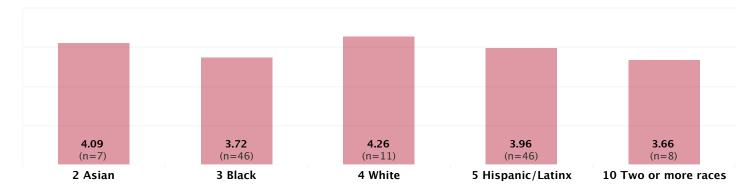
**Why This Matters:** National data indicates that Whites represented the majority of all non-instructional staff positions on campus (National Center for Education Statistics, 2020). We must provide all employees with a safe space to voice their concerns and ensure that racially minoritized employees' perspectives and experiences are represented and heard. The goal is to ensure all employees feel seen, heard, and cared for in the workplace.

# Care and Support from Supervisor or Unit Leader

### Mean Factor Score on a Scale of 1 (strongly disagree) to 5 (strongly agree)

Staff rated their supervisor/unit leader on the following statements:

- (1) cares about my professional growth; (2) cares about my work-life balance; (3) values and appreciates my work;
- (4) acknowledges the challenges of my work; (5) listens to my needs; (6) gives me time-off or resources for my self-care;
- (7) cares about my physical health; (8) cares about my mental health.



# > RECOMMENDED ACTION ITEMS IN WORKPLACE MATTERING

### **ENGAGE RACE-CONSCIOUS PRACTICES**

>>Collaborate with Institutional Research and/or Information Technology departments to track staff retention data by demographics, including, but not limited to: race, (dis)ability status, gender, and citizenship status. Work with Human Resources; Diversity, Equity, and Inclusion (DEI); and Wellness departments to create new initiatives to retain staff–particularly certain groups that have the lowest retention.

### SUPPORT RACE AFFINITY STAFF GROUPS

- >> Assess the racial composition on campus and the need for new or additional racial affinity staff group(s) on campus. Connect qualified people to initiate and be in charge of the new groups. Support the staff groups with logistical and strategic guidance, as well as financial support.
- >> Incorporate racial affinity groups into the campus-wide DEI strategic planning process and actively seek recommendations from them. Make sure their voices are heard in the DEI conversations, especially regarding staff hiring, retention, and well-being.

### CREATE OPPORTUNITIES TO APPRECIATE STAFF OF COLOR

>>Create events where campus leaders can appreciate the presence of staff of color and international staff on campus on a regular basis. Show respect and attention to staff by carefully listening to their concerns and receiving their feedback.

### **MAKE DATA-INFORMED DECISIONS**

>>Identify racial disparities in staffs' sense of mattering using the NACCC data and prioritize support for groups with the highest needs.

### **CREATE RACIAL DIALOGUE OPPORTUNITIES**

>>Create on-going opportunities for cross-racial engagement on campus including, for example, hosting inter- and intragroup dialogues with skilled facilitators where privilege and marginality are discussed.

### **Recommended Professional Development Modules**

Examples of USC Equity Institutes modules that address the Workplace Mattering content area include:

REC 709: Using Assessment and Evaluation to Improve Campus Racial Climates

REC 710: Assessing Racial Equity Through Disaggregating Data

REC 718 Recruiting and Selection of Professionals of Color

REC 719 Retention and Advancement of Professionals of Color

# **COMPTON COLLEGE**

# RACIAL LEARNING AND LITERACY

### **NACCC CONTENT AREA DESCRIPTION**

NACCC respondents consider the ways in which they learn about race in the workplace. They also indicate their knowledge related to workplace racism policies and report their knowledge of workplace diversity, equity, and inclusion (DEI) practices. Additionally, they report on the frequency of their conversations regarding racial inequity and injustice with campus community groups. They also indicate their satisfaction with DEI-related training received from their institution.

### Key topics include:

- >> The sources of racial learning
- >> Frequency of talking about racial inequity and injustice
- >> Knowledge of creating an environment that supports racially minoritized groups



<sup>\*</sup>The above figure illustrates only selected results. Please refer to the data tables accompanying this report to view results for all survey items.

### **KEY GOALS IN THIS CONTENT AREA**

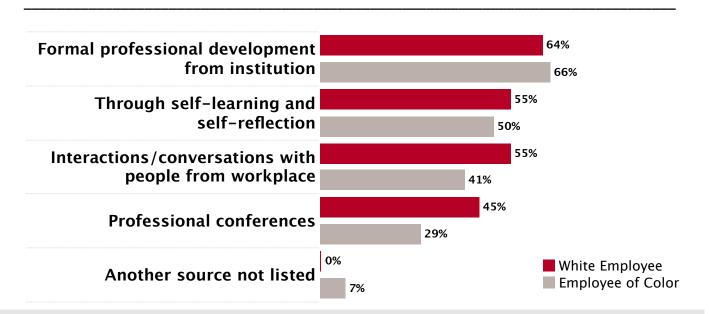
- >> Improve staff's understanding of the historical, social, institutional, and systemic relationships of power specifically related to race and racism in the United States.
- >> Develop and nurture staff's abilities to create an environment where people of all races and ethinicities can thrive.
- >> Lessen the cultural labor experienced by racially minoritized staff by improving racial literacy and racial competency among all employees.

In the NACCC survey, racial diversity is defined as the extent to which a variety of different racial groups are represented.

### **RACIAL LEARNING AND LITERACY**

### **Sources of Racial Learning**

% of staff who reported they have learned about race from the following sources



**Why This Matters:** United States Census data (Colb & Ortman, 2015) project the shift of the country's racial and ethnic demographics in which non-Hispanic White people will no longer make up the numerical majority. Therefore, it is important to prepare employees for campuses reflecting this shift and equip them with knowledge and skills to promote racial equity.

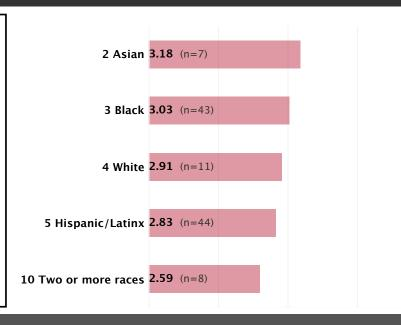
## Knowledge of Responding to Racism: Policies and Resources

### **Mean Factor Score**

Staff rated on a scale of 1-5, how knowledgeable they are about the following policies or resources at COMPTON COLLEGE:

1=not at all; 2=slightly; 3=somewhat; 4=very; 5=extremely knowledgeable.

- (1) How racism is defined at COMPTON COLLEGE;
- (2) How to respond to or act against a racist incident at work;
- (3) Where to find resources if you or a colleague experienced a racist incident at work;
- (4) Where to make a report of a racist incident at work.



# > RECOMMENDED ACTION ITEMS IN RACIAL LEARNING AND LITERACY

### PROVIDING TRAINING FOR INCLUSIVE ENVIRONMENTS

- >>Provide an annual diversity, equity, and inclusion (DEI) training session which explains and discusses implicit biases and microaggressions for staff. Each division and department should be encouraged to have their own training session for their staff. (Center for Urban Education. (2020). Laying the groundwork: Concepts and activities for racial equity work. Rossier School of Education, University of Southern California, 11-16.)
- >>Ensure staff have access to professional development funds and are encouraged to seek opportunities related to developing greater inclusion and equity skills. (Equity Now by USC Race and Equity Center. <a href="https://www.equitynowseries.com/">https://www.equitynowseries.com/</a>)

### **LEARN FROM SUCCESSFUL EXAMPLES**

>>Determine which divisions or departments on campus have been successful at recruiting and retaining diverse and minoritized staff, and share their practices across campus.

### **BREAK DOWN RESISTANCE TO LEARNING ABOUT RACE**

- >>Engage and incentivize departmental and cross-departmental conversations about racial equity. Communicate that the pace of learning about race and discussing race on campus should not prioritize the hesitancy and/or interests of those who have historically held power over actual progress toward achieving equity.
- >>Host a DEI book club facilitated by a DEI expert on campus with a community agreement or guideline.

### **BUILD A CULTURE OF EQUITY-MINDED LEADERSHIP**

>>Institute professional development for leadership to prioritize understanding not only of the effects of racial violence on staff, but also microaggressions and their impact on staff productivity and well-being. This professional development should include the skills to confront and intervene as a bystander when these incidents occur in the workplace.

### **Recommended Professional Development Modules**

Examples of USC Equity Institutes modules that address the Racial Learning and Literacy content area include:

REC 711: Making Racial Equity Data Transparent

REC 727: Communicating Institutional Progress on Racial Equity Goals

REC 728: "But I'm Not a Racist!": Navigating the Defensive Emotions of Campus Racial Conflict

REC 730: Identifying, Understanding, and Confronting Implicit Bias

# **COMPTON COLLEGE**

# ENCOUNTERS WITH RACIAL STRESS

### NACCC CONTENT AREA DESCRIPTION

NACCC respondents identify campus encounters they have experienced as racist, ranging from microaggressions and racial stereotyping to more overt acts of racial harassment and violence. They also indicate the impact of these encounters on their personal well-being. Additionally, they report the degree to which racism is a problem at their institutions as well as in the immediate work environment.

### Key topics include:

- >> Experiences with various racist incidents
- >> Frequency of experiencing racism and impact on personal well-being
- >> Frequency of experiencing racism from campus community groups and non-institutional affiliated work correspondents



<sup>\*</sup>The above figure illustrates only selected results. Please refer to the data tables accompanying this report to view results for all survey items.

### **KEY GOALS IN THIS CONTENT AREA**

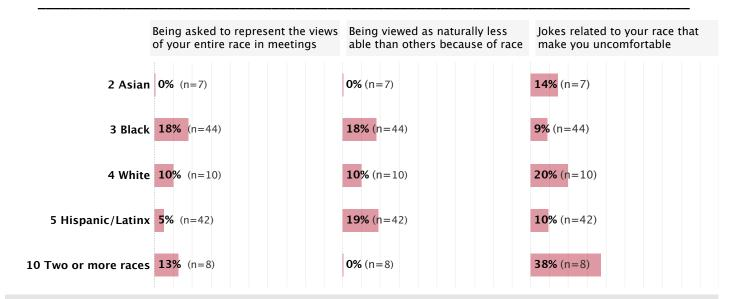
- >> Significantly reduce, if not entirely eliminate, the frequency with which employees experience racial stress by disrupting oppressive practices and providing support for those on the margins.
- >> Provide sustainable resources for employees to address mental and emotional health concerns related to encounters with racial stress.

In the NACCC survey, racism is defined as specific harmful acts, behaviors, or attitudes directed at people based on their race.

### **ENCOUNTERS WITH RACIAL STRESS**

# **Prevalence of Racial Microaggressions**

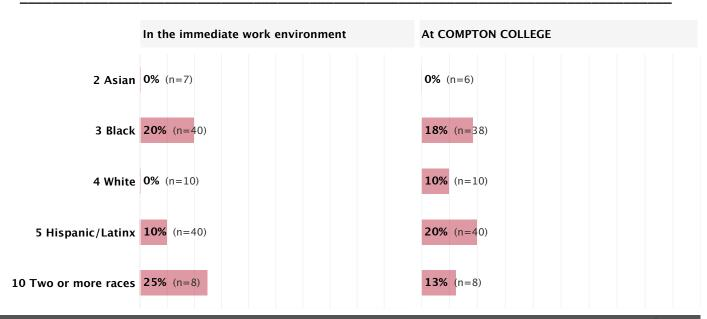
% of staff who reported they have ever experienced the following on campus



**Why This Matters:** Racism is a serious public health threat that directly affects the well-being of millions of Americans (Centers for Disease Control and Prevention, 2021). In addition, it is a key factor among employees of color for whom encounters with racist incidents increasingly contribute to feelings of loneliness, isolation, and a lack of community.

### **Problem Awareness**

% of staff who reported racism is mostly or completely a problem in the following locations



# > RECOMMENDED ACTION ITEMS IN ENCOUNTERS WITH RACIAL STRESS

### **CREATE RACIAL STRESS SUBCOMMITTEE**

>>Form a subcommittee to implement initiatives alleviating racial stress, composed of mental health and counseling professionals, including clinical faculty, particularly those with experience supporting racially minoritized populations. This subcommittee should, whenever possible, center the leadership and direction of counselors that reflect the racial diversity of the institution's racially minoritized populations.

### **IDENTIFY RACE-RELATED STRESSORS**

- >>Recognize race-related stress and racial trauma on campus, and collectively engage with those on the margins to objectively hear their narratives and move towards action.
- >>Understand the additional responsibilities for staff of color who are frequently required or asked to serve as DEI-related committee members especially at a predominantly White institution. Emphasize and remind your campus community that promoting DEI on campus can be successful when every racial group participates, including White staff and faculty.

### PROVIDE CULTURALLY RESPONSIVE MENTAL HEALTH CARE

- >>Be aware of the unique stressors which staff of color are facing and understand the racial trauma they experience both on-campus and off-campus.
- >>Hire professional counselors or coaches who are trained in cultural humility and racial stress to provide racial sensitive care to staff.

### **OFFER RACIAL HEALING CIRCLES**

- >>Consider implementing racial healing circles to bring students, staff, and faculty together for truth-telling, restoring trust in relationships, and community re-building. (For additional information on racial healing circles: <a href="https://healourcommunities.org/wp-content/uploads/2021/12/Conversation-Guide 2022.pdf">https://healourcommunities.org/wp-content/uploads/2021/12/Conversation-Guide 2022.pdf</a>)
- >>Equip campus leadership with the tools to address race-related controversies of the moment, and to initiate discussions about race.

### PREPARE RESPONSE FOR RACIAL CRISIS

>>Practice and prepare for responsible race-conscious crisis scenario response, just as is done with other potential emergency situations on campus. This response preparation should use different communication channels, including email communication, university media and newspaper delivery, public speech, and interview. Additionally, this response preparation should specifically address those impacted/harmed by the racial crisis incident(s).

### **Recommended Professional Development Modules**

Examples of USC Equity Institutes modules that address the Encounters with Racial Stress content area include:

REC 706: Leading in Moments of Racial Crisis

REC 714: Microaggressions and Stereotype Threat: Navigating Invisible Racism in the Classroom

# **COMPTON COLLEGE**

# **WORKPLACE EQUITY**

### **NACCC CONTENT AREA DESCRIPTION**

NACCC respondents indicate their personal experience with discrimination based on their demographic characteristics (e.g., race, gender, age, sexual orientation). They report their experience receiving support for career success and advancement. Additionally, they report how accessible and transparent their institution's policies are related to promotion and tenure.

### Key topics include:

- >> Frequency of experiencing discrimination based on demographic characteristics
- >> Level of support for career success and advancement
- >> Accessibility and transparency of institutional policies related to promotion and tenure



33%

of White staff somewhat or strongly agreed that promotions or tenure are given based on employee performance

29%

of staff of color somewhat or strongly agreed that promotions or tenure are given based on employee performance

- >> Create a more equitable workplace by eliminating discrimination stemming from age, disability status, gender, national origin, race, religion, sexual orientation, or other individual characteristics.
- >> Account for identity-based power dynamics within the institutional context in which workplace equity is hindered.
- >> Provide resources to support an environment that centers employee health and wellness.

In the NACCC survey, respondents are asked how often they have personally experienced discrimination at their institution.

<sup>\*</sup>The above figure illustrates only selected results. Please refer to the data tables accompanying this report to view results for all survey items.

# **WORKPLACE EQUITY**

# Discrimination in the Workplace

% of staff who reported they have ever experienced discrimination based on the following identities

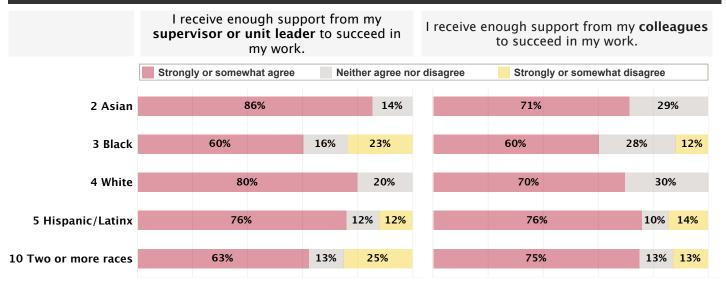


\*Other Gender Identity includes: transgender, genderfluid, genderqueer, non-binary, or a gender identity not listed. || \*LGBQA+ includes: lesbian, gay, bisexual, queer, questioning, asexual, pansexual, demisexual, two or more sexual orientations, or an orientation not listed. || Please refer to the data tables accompanying this report to view results by all identities surveyed.

Why This Matters: Discrimination experienced in the workplace stemming from gender, race, and other individual characteristics is one of the major reasons as to why someone leaves their organization. In order to recruit and retain more professionals with diverse backgrounds, we need to first understand the different types of identity-based discriminations and pay proactive attention to eliminating the exclusion and/or silencing of historically marginalized groups.

## **A Supportive Workplace**

How much do you agree or disagree with the following statements?



\*Percentages may not sum to 100 due to rounding.

# > RECOMMENDED ACTION ITEMS IN WORKPLACE EQUITY

### **CREATE A CAMPUS RACIAL EQUITY TEAM**

>>Create a team of leaders, as well as faculty and staff members, and charge them with creating staff engagement and growth plans that provide opportunities for staff to express their workplace concerns and challenges they face on discrimination and equal opportunity.

(Guide for Composing A Campus Racial Equity Team by Center for Urban Education, <a href="https://static1.squarespace.com/stat-ic/5eb5c03682a92c5f96da4fc8/t/5f3a19eccedac416422701b6/1597643247590/2018+Equity+Team+Formation+Guide Summer2020.pdf">https://static1.squarespace.com/stat-ic/5eb5c03682a92c5f96da4fc8/t/5f3a19eccedac416422701b6/1597643247590/2018+Equity+Team+Formation+Guide Summer2020.pdf</a>)

### REVIEW GENDER AND RACIAL COMPOSITION AS WELL AS HIRING POLICIES

- >>Assess gender and racial composition of current staff, especially leadership positions, to determine whether the staff population is diverse enough.
- >>Compare historical hiring policies with current policies to explore how changes over time may have impacted hiring and talent acquisition patterns as well as staff diversity. Create a metric for diversity hiring and assess hiring practices regularly.

### **ADVANCE PROMOTION EQUITY AND TRANSPARENCY**

- >>Work with your Human Resources Department to clarify promotion procedures and policies including, but not limited to: pay adjustment, job title, required experiences and skill set, rank order, compensation, and procedures for internal communication. Encourage each department to document interviews and promotion procedures decisions taken (e.g., using a rubric or a scoring metric to prevent discrimination on the basis of gender, race, and other characteristics).
- >>Make transparency a part of institutional policy and publicize promotion procedures within a department or a unit by giving staff access to information, holding a meeting for questions, and involving staff in decision-making processes.

### **REQUIRE DEI TRAINING FOR MANAGERS**

>>Remind and emphasize to managers that they have the authority and responsibility to set the tone to create an equitable culture in their departments or units. Train them to put their commitment to diversity into action by holding monthly diversity talks or showing care and attention to staff of color, especially at a predominantly White institution.

### **OFFER BYSTANDER INTERVENTION AND REPORTING TRAININGS**

>>Ensure staff learn how to intervene to stop an inappropriate situation and report an issue to Human Resources or Title IX departments to resolve harassment and discrimination issues when needed.

### **Recommended Professional Development Modules**

Examples of USC Equity Institutes modules that address the Workplace Equity content area include:

REC 717: Reducing Implicit Bias in the Search and Hiring Process

REC 721: Relationships of Power and Reducing Abuse of Power in the Workplace

REC 722: Cultivating a Local Pipeline for Diverse Institutional Leadership

# **COMPTON COLLEGE**

# APPRAISALS OF INSTITUTIONAL COMMITMENT

### NACCC CONTENT AREA DESCRIPTION

NACCC respondents evaluate their administrators' demonstrated commitments to racial diversity and inclusion at their institutions. They also assess institutional leaders' responses to racial problems on campus.

### Key topics include:

- >> Rating of campus racial diversity
- >> Rating of how campus administration deals with racism or racist incidents
- >> Rating of administration's commitment to campus racial equity and diversity



<sup>\*</sup>The above figure illustrates only selected results. Please refer to the data tables accompanying this report to view results for all survey items.

### **KEY GOALS IN THIS CONTENT AREA**

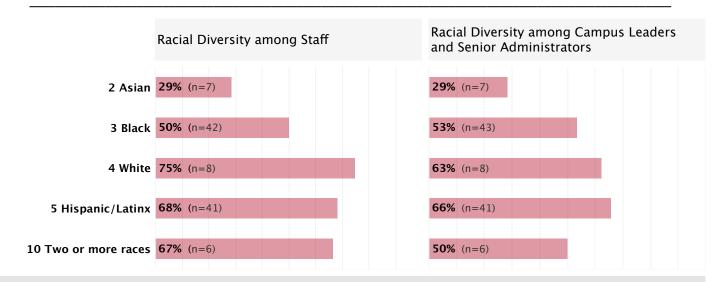
- >> Achieve parity in the racial composition of college and university employees that mirrors student racial demographics, but recognize that changes in culture and climate, in step with demographic change, are also essential.
- >> Be accountable for and immediately responsive to incidents of racism, racial violence, and racial terror on-campus.
- >> Demonstrate proactive efforts to decrease likelihood of incidents of racism, racial violence, and racial terror.

In the NACCC survey, respondents are asked whether they believe campus leadership deals with racism and racist incidents effectively, and has a long-term DEI commitment.

### **APPRAISALS OF INSTITUTIONAL COMMITMENT**

# **Institutional Commitment to Equity and Diversity**

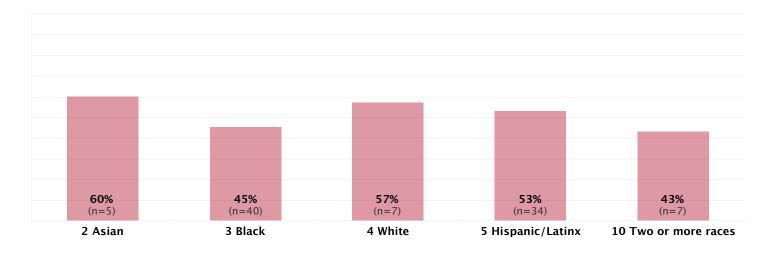
% of staff who believe COMPTON COLLEGE is **mostly or strongly committed** to the following



**Why This Matters:** The rhetoric of diversity, equity, and inclusion must accompany concrete changes to demonstrate a meaningful institutional commitment. This is especially important when the compositional diversity of an institution's employees as well as senior leaders fails to reflect the racial and ethnic diversity of the students it serves.

# **Long-Term Commitment to DEI**

% of staff who are **very or extremely confident** that COMPTON COLLEGE has a long-term commitment to racial diversity, equity, and inclusion in the workplace



# > RECOMMENDED ACTION ITEMS IN APPRAISALS OF INSTITUTIONAL COMMITMENT

### CREATE CLEAR CAMPUS MESSAGING

- >>Be clear in campus-wide messaging about the opportunities and benefits of racial equity and inclusion on campus.
- >>All key stakeholders should be able to articulate how racial equity and inclusion are tied to the key values and mission of the institution and its strategic plan.

### REQUIRE ALL UNIT TO CREATE DEI GOALS, PLANS, AND BUDGETS

>>Hold division-, school-, and department-level leadership accountable for diversity and inclusion efforts by mandating their own DEI goals and action plans. Acknowledge and support divisions, schools, and departments that retain diverse staff and offer further cultural competency for their staff.

### **MAP CAMPUS ASSETS AND RESOURCES**

- >>Map the assets of your campus in terms of existing programs created to achieve racial equity on your campus. Identify existing gaps and shortcomings, which current practices perpetuate racial inequities, and what new efforts could be made by redirecting resources or working together in new ways.
- >>Adjust campus policies and resource allocations to rectify racial equity goals that are not being met.

### **PROVIDE BIAS TRAINING FOR SEARCH COMMITTEES**

>>Consider that all faculty and staff search committees should move beyond bias reduction training to integrate proactive measures throughout the life cycle of hiring, including retention and promotion, particularly of minoritized staff.

### **Recommended Professional Development Modules**

Examples of USC Equity Institutes modules that address the Appraisals in Institutional Commitment content area include:

REC 703: Race-Conscious Enrollment Management

REC 708: Understanding Campus Unrest and Responding to Student Protest

REC 717: Reducing Implicit Bias in the Search and Hiring Process

REC 719: Retention and Advancement of Professionals of Color

REC 725: Messaging Commitment to Racial Equity and Inclusion

# **COMPTON COLLEGE**

# IMPACT OF EXTERNAL ENVIRONMENTS

### NACCC CONTENT AREA DESCRIPTION

NACCC respondents reflect on their sense of well-being in the neighborhood surrounding their campuses. They report their encounters with racism or racist incidents in those areas and in online and social environments. They also indicate the extent to which current sociopolitical issues are considered problematic.

### Key topics include:

- >> Feelings of personal well-being in neighborhood surrounding campus
- >> Experiences of racism in external environments
- >> Ackwledgement of current race-related sociopolitical topics



50%

of White staff felt moderately or completely welcome in the neighborhood surrounding campus

47%

of staff of color felt moderately or completely welcome in the neighborhood surrounding campus

### **KEY GOALS IN THIS CONTENT AREA**

- >> Build a safe, welcoming, and inclusive community from within the campus and the neighborhood surrounding the campus.
- >> Improve the collection of racism data, analyze external incidents of racism and racial violence, and improve the safety practices in the area surrounding the campus.
- >> Acknowledge and monitor social trends related to race and racism and be proactive about their potential impacts on staff's perception and experiences of safety, welcomeness and inclusion outside of campus.

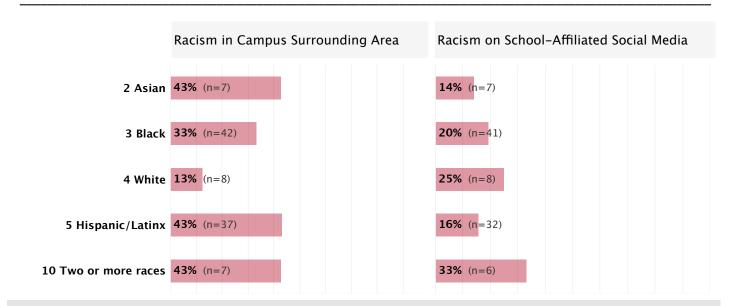
In the NACCC survey, respondents are asked about their attitudes toward current national sociopolitical issues related to race and racism.

<sup>\*</sup>The above figure illustrates only selected results. Please refer to the data tables accompanying this report to view results for all survey items.

### IMPACT OF EXTERNAL ENVIRONMENTS

# **Prevalence of Off-Campus Racism**

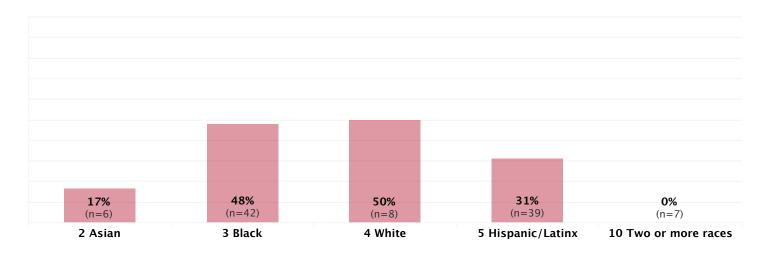
% of staff who reported they have ever experienced racism in the following spaces



**Why This Matters:** Staff come from different backgrounds and are continually exposed to environments with differing levels of racial stress and violence. It is important to acknowledge the different racial realities the staff live off-campus and understand their impact on personal well-being and workplace success.

## **Off-Campus Safety**

% of staff who felt moderately or completely safe in the neighborhood surrounding their campus



# > RECOMMENDED ACTION ITEMS IN IMPACT OF EXTERNAL ENVIRONMENTS

### **BUILD COMMUNITY PARTNERSHIPS**

- >>Building from the existing or newly constructed campus climate team, work with community leaders (including both residents and elected officials) to establish a town & gown committee or working group to help prevent, manage, and respond to racist incidents and racial violence, and examine racial terror taking place at the intersection of campus and community.
- >>Partner with local businesses and police to conduct implicit bias training.

### **EVALUATE CAMPUS ENVIRONMENT AND POLICIES**

- >>When assessing campus and external environments for issues surrounding race and racism, consider who the representatives and beneficiaries of existing racist systems are, and the policies and practices that have differential impacts by race.
- >> Change policies that disproportionately penalize marginalized staff populations.

### **CREATE RACIAL INCIDENT RESPONSE MESSAGING**

>>When staff are affected by incidents of racism and hate crimes, locally or nationally, distribute messaging and notifications, similar to existing notifications for emergency incidents that occur on campus.

### **PROVIDE SAFETY SERVICES**

- >>Work with campus and local police to assess safety in the area surrounding the campus by surveying staff and/or examining reports of crimes and racist encounters in the area.
- >>Build patrol zones in the surrounding campus area, where staff walk, ride, or drive to campus.
- >> Provide a safety guide and instructions for how to report emergencies as well as safety training, including self-defense trainings and training for active shooter emergency (Harper (2020), COVID-19 and the Racial Equity Implications of Reopening College and University Campuses American Journal of Education, 127 (1): 153-162).

### **Recommended Professional Development Modules**

Examples of USC Equity Institutes modules that address the Impact of External Environments content area include:

REC 731: Xenophobia, Islamophobia, and Othering

REC 724: Strategic Planning and Action for Racial Equity

REC 732: Cultivating Trans Inclusive Campus Environments

# **ABOUT**

# USC Race and Equity Center

Racism, America's longest-standing social problem, traces back to the massacre of indigenous peoples, the horrendous enslavement of Africans, and the enactment of policies like the Chinese Exclusion Act and the Treaty of Guadalupe Hidalgo that forced Mexico to concede more than half its land to the United States. Today, racial inequities are persistent and pervasive in P-12 Schools, colleges and universities, workplace settings, and our larger society.

Despite this, few people know how to talk comfortably about race. Even fewer know what to do when racial tensions arise, when data show racial disparities. and when frustrated citizens demand accountability and racial justice.

At the USC Race and Equity Center, we aim to be helpful. Actionable intelligence, as well as scalable and adaptable models of success, inform our ongoing quest for racial equity. Our work matters because race continues to matter in our country. Dismantling an issue as big as racism requires a robust interdisciplinary network of expert scholars, as well as a wide range of strategies, tools, partnerships. and resources.

Our strength largely resides in our interdisciplinary network of faculty affiliates. We unite more than loo professors across academic schools at USC who are experts on race and racism, people of color, immigration, and other important dimensions of equity. These scholars work together on research, as well as on the development of useful tools and resources.





### **BP 4021 Program Discontinuance**

Issued: —BOT Date of Approval May 15, 2018

**Revised: AS Date of Approval** 

#### Reference:

Administrative Regulation 4021 Program Discontinuance Education Code, Section 78016;
Title 5, Sections 51022, 53200 and 55130
ACCJC Accreditation Standard II.A.15 & 16

The purpose of this program discontinuance policy is to provide the District with a process to review its credit and non-credit educational programs on a systematic basis for institutional effectiveness and compliance with state and federal requirements. In response to realignment of educational or strategic objectives, fluctuations in program quality or demand, resource availability, budget constraints, and other external factors, the Board of Trustees may approve the discontinuance of an educational program identified as no longer appropriate to the mission and/or goals of the District in accord with Administrative Regulation 4021.

The District endorses the principle of <u>collegial consultation and relies primarily upon-eollegial consultation t</u>, with the Academic Senates regarding the establishment of a process for educational program discontinuance <u>outlined in Board Policy Administrative Regulation 4021</u>

<u>Program Discontinuance</u>, which shall be consistent with the provisions of Education Code Section 78016 and the authority of the Board of Trustees to initiate and approve the discontinuance of the District's educational programs in accord with <u>Board Policy 2510</u>, Participation in Local Decision-Making.

A joint task force of faculty and administrators shall convene to develop the methodology, criteria and guidelines that will apply to evaluating educational programs. The task force, in its process of evaluation, shall consider data and other information, such as enrollment trends, degrees and certificates, success and retention, facility and equipment needs, and student outcomes, as well as indicators relevant to the review of the college's vocational and occupational training programs.

The discontinuance of any educational program is subject to approval by the Board.

Applicable Administrative Regulation: AR 4021 Program Discontinuance

**Commented [S1]:** D-D Heading needs to match format for all other BPs and ARs.



### AR 4021 Program Discontinuance

Issued: BOT Date of Approval May 15, 2018

Revised: AS Date of Approval

**Commented [S1]:** D-D Heading needs to match that of all other

Commented [S2]: D-D We don't include reference to the BP

#### Reference:

Board Policy 4021 Program Discontinuance

Education Code Section 78016; Title 5 Sections 51022 and 55130; ACCJC Accreditation Standard II.A.15

Title 5, Sections 51022, 55000, 55130
ACCJC Accreditation Standard II.A.15 & 16

### **Purpose of Administrative Regulation 4021**

This administrative regulation provides general principles and guidelines for the process of assessing program effectiveness to determine whether or not the college should discontinue an educational program. The discontinuance of an educational program means that the sequence of courses will no longer be offered in a form that will lead to the approved degree or certificate, although all or part of the curriculum may be retained.

### **Definition of an Educational Program**

An educational program is an organized sequence of courses consisting of applicable coursework leading to a defined objective, degree, certificate, license, or diploma approved by the California Community Colleges Chancellor's Office; or leading to transfer to another institution of higher education.

### **Process for Discontinuance**

Discontinuance is an academic and professional matter that requires consultation between the Office of the Vice President of Academic Affairs and the Academic Senate. Program discontinuance may be initiated by individual academic divisions or the Vice President of Academic Affairs. A consideration of program discontinuance is a process distinct from program improvement or academic program review. The Board will rely primarily on faculty expertise on academic and professional matters and the Academic Senate shall have a consultative role in all discussions of program discontinuance.

A program evaluation task force shall be formed as determined by the President of the Academic Senate and the Vice President of Academic Affairs to review any program under consideration for discontinuance. It will be co-chaired by the President of the Academic Senate and Vice President of Academic Affairs (or their designees).

Participants will include two academic deans designated by the Vice President of Academic Affairs and two faculty members appointed by the President of the Academic Senate. A

**Commented [S3]:** D-D Recommend deleting it as it is redundant

1

representative from Institutional Research and Planning Effectiveness will serve as an advisory, non-voting member of the committee.

The committee may include additional members approved by both the President of the Academic Senate and the Vice President of Academic Affairs. Deans and faculty affiliated with the program under review may not serve on the task force but may be invited to provide relevant information.

The task force will establish procedures, criteria, and guidelines and will collect data and conduct research necessary to evaluate the program's effectiveness in serving the community, the college, and its students. Areas for review should include achievement of the program's goals and objectives as they contribute effectively to the mission of the college and the comprehensive master plan, previous intervention strategies, program growth and enrollments, and student outcomes measures, such as success and persistence rates.

Factors such as the following may initiate this program discontinuance or reduction process and may be used by the task force in its deliberation:

- Other community colleges in the area currently offering the program;
- Other programs closely related to the program offered by the college;
- Relation of the program to job market analysis, where applicable;
- Enrollment projection for the program courses;
- The need for and present adequacy of resources;
- Recommendations of career technical education regional consortia and/or Compton College advisory committees, when applicable;
- Facilities and equipment required to sustain the program;
- Availability of adequate financial support; and
- Availability of qualified faculty.

Vocational or occupational training programs must be reviewed and discontinued if they are no longer accomplishing the following statutory goals:

- The program meets a documented labor market demand;
- The program does not represent unnecessary duplication of other manpower training programs in the area; and
- The program's demonstrated effectiveness can be measured by employment and completion rates of its students.

### Recommendation

A recommendation to discontinue or reduce a program will occur when, after a full and open discussion, the members of the task force conclude that the program is unable to successfully achieve or make substantial progress towards its goals and objectives. The <u>task force's</u> recommendation will be presented in a report <u>provided to the Academic Senate</u> that explains the decision and provides the relevant data.

The <u>Academic Senate task-wforce will</u> forward <u>approved recommendation and its-report</u> to the President/Chief Executive Officer, who will review the report and make the final recommendation, if any, regarding discontinuance to the Board of Trustees.

If the Board of Trustees decides to discontinue a program, the college will make appropriate arrangements so that the program's enrolled students may complete their education in a timely manner with a minimum of disruption. The college will also address contractual obligations to program faculty and staff.

### **Consideration of Collective Bargaining Rights**

Nothing contained in this regulation is intended to infringe upon, diminish, or supersede any collective bargaining rights established for employees of the District. It is the intention of the District that consideration of issues appropriately under the scope of bargaining be addressed through the regular processes established for such consideration by the District and its collective bargaining units.



AR 4103 <u>Cooperative</u> Work Experience <u>Education</u> Issued: June 19, 2018 Revised:

References:

Title 5, Article 4, Sections 55250 et seq.

BP 1200 Mission, Vision, and Strategic Initiatives

### I. Purpose

The purpose of Cooperative wWork eExperience education programs at Compton College is to broaden and enhance the educational experience of students by providing structured, supervised, and evaluated, e for on\_the\_job learning experiences for themstudents. These integrated instructional program experiences aim to equip students with industry specific skills, an understanding of the practical applications of academic theory, and a comprehensive view of potential career pathways. As a result, improving their employment opportunities by whereby they will gaining a deeper understanding of the relationships between classroom theory and practical application as, be an active participant in an actual workplace environment, and improve their employment opportunities. Our work experience education programs are substantive in nature, relevantly linked to a student's educational pathway, and contribute to demonstrable learning outcomes that have value towards a degree or certificate. In alignment with the Board of Governors' recent regulatory updates, work experience education programs to a wider array of academic disciplines.

Compton College's work experience education involves student employment and/or internships selected, approved, and supervised by Compton College faculty to provide meaningful work experiences related to the course of study, or specific career pathway training, combined with instruction in critical workplace skills. Work experience education may include paid or unpaid employment, full or part-time employment, and may be structured as separate credit or noncredit classes; or integrated as a component of a course. Work experience education is integrated as part of a student's educational pathway allowing students to achieve both educational and occupational goals, assist the student in developing career awareness, learning industry culture, competencies and norms, and developing professional networks in their desired field to support career mobility.

AligningIn keeping with Compton College's the mission educational philosophy, as outlined in BP 1200, and philosophy in of Compton College, which maintain that Cooperative work experience education being is a vital and inseparable segment of the total educational program of ourthe institution by providing the latest techniques for preparing the workforce, providing clear pathways for completion of programs of study, and fostering students to secure a living wage through employmentCollege \_\_\_\_. Compton College is committed to the development and ongoing expansion, as appropriate, of the effective program of Work experience education programswork experience education. Work experience education provides economically disadvantaged students with opportunities to earn a wage while completing program requirements and earning academic credit.

**Commented [S1]:** D-D: we do not list the Article. Just the section(s).

**Commented [SM2]:** As updated. Board of Governors' regulatory changes effective from August 26, 2023

#### In regards to curriculum,

Cooperative work experience education 95Work cExperience courses are on a two year review cycle. All work experience education courses are available to view on the College Curriculum Committee webpage document Compton College Course Review Schedule. This faculty driven work experience education course outline of record review process, as well as designing new work experience education course outline of records, must first be submitted for approval by submitted for review and approval to the local College Ceurriculum Committee. Once approved, the work experience education courses are sent e and forwarded to the Academic Senate for approval. Lastly, work experience education courses are sent to the Compton Community College District Board of Trustees for final approval for final approval. Newly designed work experience education courses are submitted to the California Community College Chancellor's Office for final approval and given a control number before being offered in the Compton College Catalog.

Commented [S3]: D-D: This is not necessary and the curriculum review is included in other ARs.

#### II. College Credit, Attendance Accounting, and Course RepetitionProvisions

A. Units of credit for work experience education shall be calculated as follows:

Work experience education offered as a credit course— - one semester unit of credit will be awarded for every 54 hours of work experience, or one quarter unit for every 33 hours of work experience, or the equivalent locally determined minimum threshold for awarding one unit of credit as codified in local board policy or procedure. Units of credit may be awarded in increments of .5 units.

Work experience education integrated as a component of a course—units of credit will follow standards for credit hour calculations in section 55002.5 for all activity, lab, or other instructional course components. Units of credit for the work experience component shall be calculated according to the formula above.

- B. Work experience education courses apply the alternative attendance accounting procedure described in subdivision (f), of section 58003.1, in calculating FTES.
- C. A maximum of fourteen (14) semester credit hours or twenty one quarter credit hours may be earned during one enrollment period in work experience education. Students may repeat a work experience education course subject to section 55040 and taken together with sections 55041 and 58161, which authorizes districts to claim apportionment "without limitation" for students enrolled in work-experience education.
- D. The student's plan of work and study must have the discipline faculty approval of the director of adult education and workforce development. All documentation, including the learning agreement establishing hour of work, statements verifying hours worked, records of consultation with the employer, records of faculty consultation, evaluation of student achievement of learning objectives, and records of final grade evaluations and hours worked, will be submitted to Admissions and Records as supporting

**Commented [S4]:** D-D: We are on the semester system and our policy is 1 unit = 54 hours of work.

Commented [S5]: D-D: Currently we award credit in whole units, 1-4 units. It will be very difficult to manage .5 unit increments Do you want to keep as is? If so, remove this sentence. We recommend deleting it.

Commented [S6]: D-D: This is not necessary.

**Commented [S7]:** D-D: This is the what the computational method is called in 58003.1

Commented [S8]: D-D: Only faculty can approve the work - they are the instructor of record for the class and award the grade.

documentation of the course.maintained by the adult education and workforce development office.

- A. A maximum of 16 units can be granted for Cooperative Work Experience or a combination of general and occupational work experience education.
- B. The student's plan of work and study must have the approval of the college work experience supervisor/coordinator.
- C. Cooperative Work experience, in conjunction with a program of instruction, makes it possible for a student to obtain college credit for paid or volunteer experience.
- D. Students may enroll in no more than four (4) units of cooperative Work Experience education per semester, on the basis of 75 hours of paid work experience per semester per each unit of credit, or 60 hours of unpaid or volunteer work experience per semester per each unit of credit.

### **III. Work Experience Education Documentation**

A. The Compton Community College Districts shall enter a work experience employer agreement with each participating employer prior to any student beginning their work experience. Such The agreements shall document the following:

The respective supervisory obligations of the district and the employer with respect to work experience students placed at the employer's site.

Arrangements for the payment of student workers' compensation coverage, which must be covered by employers of paid work experience student employees, but is subject to negotiation with respect to unpaid work experience student employees.

The employer's acknowledgement of the purposes of this articlework experience, and the dDistrict's work experience education policies or procedures, and agreement to support their purposes.

The employer's intent to provide a continuous work experience during the enrollment term of each work experience student; and validate all student hours worked.

The employer's agreement to provide adequate facilities, equipment, and materials at the work experience site to achieve the learning objectives.

That work experience education involving apprenticeship occupations with division 3, chapter 4 of the Labor Code (sections 3070 through 3100), and with any applicable rules, regulations, and standards adopted by the California Apprenticeship Council.

The employer's agreement that all work experience employment shall be free from discrimination and harassment based race, sex, disability and other forms of

bias, and that the employer will afford all persons in the workplace, regardless of disability, gender, gender identity, gender expression, nationality, race or ethnicity, religion, sexual orientation, or any other basis that is contained in the prohibition of hate crimes set forth in Penal Code, section 422, subdivision (a), equal rights and opportunities.

That work experience education shall be conducted in compliance with the requirements of this articleregulations, and that all state and federal laws applicable to the employment of minors apply to work experience education courses—— and any other matters deemed appropriate by the district.

Examples of Cooperative Work Experience Education is Currently Ooffcredd in the following areas at Compton College: :

Administrative of Justice, Air Conditioning and Refrigeration, Art, Automotive Collision and Repair, Automotive Technology, Childhood Education, Computer Aided Design/Drafting, Cosmetology, Art, Dance, Film/Video, Fire and Emergency Technology, Machine Tool Technology, Music, Nursing, and Theatre Arts., Nursing, Administrative of Justice, Air Conditioning and Refrigeration, Automotive Collision and Repair, Automotive Technology, Fire and Emergency Technology, Computer Aided Design/Drafting, Cosmetology, and Machine Tool Technology.

**Commented [SM9]:** Since WEE is not limited to CTE courses, should this section be removed?

**Commented [S10]:** D-D: This is not needed and should be removed.

### III. Authority

California Community Colleges may offer work experience <u>education</u> courses in accordance with Ttitle 5 of the California Code of Regulations.

**Commented [S11]:** D-D: This is not needed and should be removed.



# COMPTON COMMUNITY COLLEGE DISTRICT BOARD OF TRUSTEES POLICIES

# AR 5011 Admission and Concurrent Enrollment of High School and Other Young Students

Issued: October 15, 2019 Revised: May 16, 2022 Revised: February 20, 2024

### References:

Education Code Sections 48800, 48800.5, 76001, 76002, and 76004

### **Eligibility for Admissions**

The District authorizes the admission of K-12 students who can benefit from advanced scholastic or vocational work to take credit courses as special part-time students or special full-time students. The District may also admit K-12 students to take noncredit and community education classes. The limitations described in this policy only apply to the admission of K-12 students to take credit courses. The Vice President of Academic Affairs in consultation with the appropriate dean shall establish procedures for concurrent enrollment in noncredit and continuing education courses.

All courses will be taken for college credit. The student's K-12 school of attendance maintains the right to grant course credit for courses taken at Compton College.

Courses in which high school and other young students are permitted to enroll will be open to the entire college population, unless a legal exemption applies, and will be taught with the rigor appropriate to college-level courses in accordance with the approved course outline.

If the decision to offer a class on a high school campus is made after publication of the District's regular schedule of classes, and the class is only advertised to the general public through electronic media, the class must be advertised for a minimum of 30 continuous days prior to the first meeting of the class.

If the class is offered on a high school campus, the class may not be held during the time the campus is closed to the general public, as defined by the school board. If the class is a physical education class, no more than 10 percent of the enrollment of the class may consist of special part-time or full-time students.

To be considered for admission as a special summer session student, the student must meet the eligibility standards as established in Education Code Sections 48800 and 76001.

### Admission of Dual Enrolled K-12th Grade Students

To be considered for admission as a special part-time student, the student must meet the eligibility standards set forth in Education Code Sections 48800 and 76001. To be considered for admission as a special full-time student, the student must meet the eligibility standards set forth in Education Code Section 48800.05. The Vice President of Academic Affairs shall establish procedures for the admission of special part-time

and special full-time students for K-8<sup>th</sup> grade students. Special part-time students may be enrolled in up to 11 units per semester or 5 units per session. College and Career Access Pathway (CCAP) students may be enrolled in up to 15 units or more per session.

To be considered for admission as a special summer session student, the student must meet the eligibility standards as established in Education Code Sections 48800 and 76001. Students will not be admitted unless they have availed themselves of all opportunities to enroll in equivalent courses at their schools of attendance.

### The student must submit:

- written and signed parental or guardian consent;
- written and signed approval of his/her/their principal that the student has availed himself/herself/themself of all opportunities to enroll in an equivalent course at his/her/their school of attendance; and
- demonstration that the student has adequate preparation in the disciplines to be studied.

All required documents shall be submitted to the Admissions and Records Office.

The student must be recommended by his/her their school principal or designee. As part of the approval process, the principal must verify that the recommended student can benefit from college instruction.

The student's parent/guardian must grant permission for the student to enroll at Compton College. *Permission shall apply until parental or guardian consent is withdrawn in writing.* The parent/guardian must also acknowledge that the student will be expected to comply with all District policies and procedures.

Admission is subject to seat availability. The student must submit:

- district application for admission;
- written and signed parental or guardian consent;
- written and signed approval of his/her/their principal (NOTE: A parent or guardian
  of a pupil who is not enrolled in a public or private school may petition directly
  without the signature of a principal.)
- demonstration that the student is capable of profiting from instruction.
- The Vice President of Student Services has the authority to make the final decision whether a student can benefit from instruction.

Courses in which high school and other young students are permitted to enroll will be open to the entire college population, and will be taught with the rigor appropriate to college-level courses in accordance with the approved course outline.

### Denial of Request for Admission

If a request for special part-time or full-time enrollment is denied for a pupil who has been identified as highly gifted, the Board shall provide written findings and reasons for the denial within 60 days. A recommendation regarding the request for admission, and the denial shall be submitted to the Board at a regularly scheduled meeting that falls

at least 30 days after the request for admission has been submitted.

### Limitations on Enrollment of 9<sup>th</sup> - 12<sup>th</sup> Graders

- Students may not enroll full-time unless given special permission by the Vice
   <del>President of Academic Affairs Vice President of Student Service or designee.</del>
- Students who withdraw from a course and/or have not made satisfactory progress in a course must meet with a counselor to enroll in subsequent terms.
- Students will not receive priority registration status.
- Students will be charged applicable fees in accordance with BP 5030 Fees.
- Students who are given permission to enroll full-time (12 units or more in a session Spring or Fall semesters) will be assessed the enrollment fees.

### Middle and Lower School Students Admissions (K-8 Grade Students)

The District may admit highly gifted elementary and secondary students as a special part-time student based on the criteria established herein. To be considered for admission as a special part-time student, the student must meet the eligibility standards set forth in Education Code Sections 48800 and 76001. Admission is subject to seat availability.

For students attending middle and lower schools, the determination shall be made by Vice President of Academic Affairs. The school must provide transcripts and a letter signed by the principal indicating how in his/her/their opinion the student can benefit from instruction. The Vice President of Academic Affairs will determine if the student has the abilities and sufficient preparation to benefit from instruction at a community college, and that the students' safety and that of others will not be affected. The decision of the Vice President of Academic Affairs shall be final. Once a decision has been made, the student, his/her/their parent or guardian and the school principal shall be informed of the decision. This determination may be done by applying one or more of the following criteria:

- a review of the materials submitted by the student;
- meeting with the student and his/her/their parent or guardian; consultation with Director Admissions and Records
- consideration of the welfare and safety of the student and others:
- consideration of local, state, or federal laws;
- review of the content of the class in terms of sensitivity and possible effects on the minor;
- requirements for supervision of the minor; or
- times the class(es) meet and the effect on the safety of the minor.

The Vice President of Academic Affairs shall establish procedures to determine whether a student is academically prepared to benefit from advanced scholastic or vocational work.

The Vice President of Academic Affairs shall establish procedures to determine whether a student is academically prepared to benefit from advanced scholastic or vocational work.

The student must be recommended by his/her their school principal or designee. As part of the approval process, the principal must verify that the recommended student can benefit from college instruction.

The student's parent/guardian must grant permission for the student to enroll at Compton College. *Permission shall apply until parental or guardian consent is withdrawn in writing.* The parent/guardian must also acknowledge that the student will be expected to comply with all District policies and procedures.

### Limitations on Enrollment of K-8 Grade Students

- Students will be allowed to enroll in a single course each semester or session unless given special permission by the Vice President of Academic Affairs or designee.
- Students must meet with the Vice President of Academic Affairs for each subsequent term.
- Students who withdraw from a course and/or have not made satisfactory
  progress in a course must receive approval from a counselor to be allowed to
  enroll in subsequent terms.
- Students will not receive priority registration.
- Students will not be charged applicable enrollment fees in accordance with BP 5030 Fees.

### Admission of Students into College and Career Access Pathways (CCAP)

Notwithstanding the process for admission of K-12 students by grade level described above, the District shall admit students into established CCAP programs who are recommended by the CCAP School District partner in accordance with the laws and regulations governing CCAP partnerships.

### **Procedures for Reviewing K-12 Student Admission**

The Vice President of Academic Affairs or designee will determine if a student has the ability and sufficient preparation to benefit from instruction and whether the student's safety and that of other students will not be affected by their enrollment. The decision of the Vice President of Academic Affairs or designee shall be final. Once a decision has been made, the student and his/her parent or guardian shall be informed of the decision. This determination may be done by applying one or more of the following

- a review of the materials submitted by the student;
- meeting with the student;

criteria:

- consideration of the welfare and safety of the student and other students;
- consideration of local, state, and/or federal laws;
- review of the content of the class in terms of sensitivity and possible effects on the student;
- requirements for supervision of the student; and/or
- location and/or meeting times of the class(es).

### **Denial of Requests for Admission**

-If the District denies a request for special part-time or special full-time enrollment for a student

-who is identified as highly gifted, the District shall record and issue to the student its findings and the reason for denying the request in writing within 60 days. A recommendation regarding the request for admission, and the denial shall be submitted to the Board at a regularly scheduled meeting that falls at least 30 days after the request for admission has been submitted.

### **Apportionment**

The attendance of a student at a community college as a special part-time or special full-time student pursuant to this section is authorized attendance, for which the community college shall be credited or reimbursed pursuant to Education Code Sections 48802 and 76002.

Claims for state apportionment for K-12 students must meet all of the following criteria:

- The class is open to the general public
- The class is advertised as open to the general public in one or more of the following:
  - The college catalog
  - The regular schedule of classes
  - An addenda addendum to the catalog or schedule

If the decision to offer a class on a high school campus is made after publication of the District's regular schedule of classes, and the class is only advertised to the general public through electronic media, the class must be advertised for a minimum of 30 continuous days prior to the first meeting of the class.

If the class is offered on a high school campus, the class may not be held during the time the campus is closed to the general public, as defined by the school board.

If the class is a physical education class, no more than 10 percent of the enrollment of the class may consist of special part-time or special full-time students.

### College and Career Access Pathways (CCAP)

The governing board had adopted all the legal requirements of Education Code Section 76004 in order to participate in the College and Career Access Pathways (CCAP) partnership with the governing board of a school district for the purpose of offering or expanding dual enrollment opportunities for students who may not already be college-bound or who are underrepresented in higher education. The goal of CCAP partnerships is to develop seamless pathways from high school to community college career technical education or preparation for transfer, improve high school graduation rates, and/or help high school pupils achieve college and career readiness.

The District may enter into a CCAP partnership with a school district partner that is governed by a CCAP partnership agreement approved by the governing boards of both districts. As a condition of, and before adopting, a CCAP partnership agreement, the governing board of each district, at an open public meeting of that board, shall present the dual enrollment partnership agreement as an informational item. The governing board of each district, at a subsequent open public meeting of that board, shall take

comments from the public and approve or disapprove the proposed agreement.

The CCAP partnership agreement shall be filed with the office of the Chancellor of the California Community Colleges before the start of the CCAP partnership, and shall:

- outline the terms of the CCAP partnership and shall include, but not necessarily be limited to, the total number of high school students to be served and the total number of full-time equivalent students projected to be claimed by the community college district for those students; the scope, nature, time, location, and listing of community college courses to be offered; and criteria to assess the ability of pupils to benefit from those courses.
- establish protocols for information sharing, in compliance with all applicable state and federal privacy laws, joint facilities use, and parental consent for high school pupils to enroll in community college courses.
- identify a point of contact for the participating community college district and school district partner.
- certify that any community college instructor teaching a course on a high school campus has not been convicted of any sex offense as defined in Education Code Section 87010, or any controlled substance offense as defined in Education Code Section 87011.
- certify that any community college instructor teaching a course at the partnering high school campus has not displaced or resulted in the termination of an existing high school teacher teaching the same course on that high school campus.
- certify that a qualified high school teacher teaching a course offered for college credit at a high school campus has not displaced or resulted in the termination of an existing community college faculty member teaching the same course at the partnering community college campus.
- include a certification by the participating community college district of all of the following:
  - A community college course offered for college credit at the partnering high school campus does not reduce access to the same course offered at the partnering community college campus;
  - A community college course that is oversubscribed or has a waiting list shall not be offered in the CCAP partnership; and
  - Participation in a CCAP partnership is consistent with the core mission of the community colleges pursuant to Education Code Section 66010.4, and that pupils participating in a CCAP partnership will not lead to enrollment displacement of otherwise eligible adults in the community college.
- certify that both the school district and community college district partners comply with local collective bargaining agreements and all state and federal reporting requirements regarding the qualifications of the teacher or faculty member teaching a CCAP partnership course offered for high school credit.

- specify both of the following:
  - Which participating district will be the employer of record for purposes of assignment monitoring and reporting to the county office of education; and
  - Which participating district will assume reporting responsibilities pursuant to applicable federal teacher quality mandates.
- certify that any remedial course taught by community college faculty at a partnering high school campus shall be offered only to high school students who do not meet their grade-level standard in math, English, or both on an interim assessment in grade 10 or 11, as determined by the partnering school district, and shall involve a collaborative effort between high school and community college faculty to deliver an innovative remediation course as an intervention in the student's junior or senior year to ensure the student is prepared for college-level work upon graduation.

A community college district participating in a CCAP partnership shall not provide physical education course opportunities to high school pupils or any other course opportunities that do not assist in the attainment of at least one of the following goals:

- developing seamless pathways from high school to community college for career technical education or preparation for transfer;
- · improving high school graduation rates; or
- helping high school pupils achieve college and career readiness.

The District will not enter into a CCAP partnership with a school district within the service area of another community college district, except where an agreement exists, or is established, between those community college districts authorizing that CCAP partnership.

A high school pupil enrolled in a course offered through a CCAP partnership shall not be assessed any fee that is prohibited by Education Code Section 49011.

The District may assign priority for enrollment and course registration to a pupil seeking to enroll in a community college course that is required for the pupil's CCAP partnership program that is equivalent to the priority assigned to a pupil attending a middle college high school as described in Education Code Section 11300 and consistent with middle college high school provisions in Education Code Section 76001.

The District may limit enrollment in a community college course to eligible high school students—solely if the course is offered at a high school campus either in person or using an online platform, during the regular school day and the community college course is offered pursuant to a CCAP partnership agreement.

The District may allow a special part-time student participating in a CCAP partnership agreement established pursuant to this article to enroll in up to a maximum of 15 units per term if all of the following circumstances are satisfied:

The units constitute no more than four community college courses per term;

- The units are part of an academic program that is part of a CCAP partnership agreement established pursuant to this article; and
- The units are part of an academic program that is designed to award students both a high school diploma and an associate degree or a certificate or credential.

The governing board of the District exempts special part-time students from the following fee requirements:

- Student representation fee (Education Code Section 76060.5)
- Nonresident tuition fee and corresponding permissible capital outlay fee and/or processing fee (Education Code Section 76140)
- Transcript fees (Education Code Section 76223)
- Course enrollment fees (Education Code Section 76300)
- Apprenticeship course fees (Education Code Section 76350)
- Child development center fees (Education Code Section 79121)

The District shall not receive a state allowance or apportionment for an instructional activity for which the partnering district has been, or shall be, paid an allowance or apportionment.

The attendance of a high school pupil at a community college as a special part-time or full-time student pursuant to this section is authorized attendance for which the community college shall be credited or reimbursed pursuant to Education Code Section 48802 or 76002, provided that no school district has received reimbursement for the same instructional activity.

For each CCAP partnership agreement entered into pursuant to this section, the District shall report annually to the office of the Chancellor of the California Community Colleges, the Legislature, the Director of Finance following information:

- The total number of high school pupils by school site enrolled in each CCAP partnership, aggregated by gender and ethnicity, and reported in compliance with all applicable state and federal privacy laws.
- The total number of community college courses by course category and type and by school site enrolled in by CCAP partnership participants.
- The total number and percentage of successful course completions, by course category and type and by school site, of CCAP partnershipparticipants.
- The total number of full-time equivalent students generated by CCAP partnership community college district participants.

### College and Career Access Pathways (CCAP)

The governing board had adopted all the legal requirements of Education Code Section 76004 in order to participate in the College and Career Access Pathways (CCAP) partnership with the governing board of a school district or a county office of education for the purpose of offering or expanding dual enrollment opportunities for students who may not already be college bound or who are underrepresented in higher education, with the goal of developing seamless pathways from high school to community college for

career technical education or preparation for transfer, improving high school graduation rates, or helping high school pupils achieve college and career readiness. The District may enter into a CCAP partnership with a school district or county office of education partner that is governed by a CCAP partnership agreement approved by the governing boards of both partners. As a condition of adopting a CCAP partnership agreement, the governing board of each partner, shall do both of the following:

- For career technical education pathways to be provided under the partnership, consult with, and consider the input of, the appropriate local workforce development board to determine the extent to which the pathways are aligned with regional and statewide employment needs. The governing board of each partner shall have final decision-making authority regarding the career technical education pathways to be provided under the partnership; and
- Present, take comments from the public on, and approve or disapprove the dual enrollment partnership agreement at an open public meeting of the governing board of the district.

The CCAP partnership agreement shall be filed with the California Community Colleges Chancellor's Office and with the department before the start of the CCAP partnership, and shall:

- outline the terms of the CCAP partnership, and shall include, but not necessarily
  be limited to, the total number of high school pupils to be served and the total
  number of full-time equivalent students projected to be claimed by the community
  college district for those pupils; the scope, nature, time, location, and listing of
  community college courses to be offered; and criteria to assess the ability of pupils
  to benefit from those courses.
- establish protocols for information sharing, in compliance with all applicable state
  and federal privacy laws, joint facilities use, and parental consent for high school
  pupils to enroll in community college courses. The protocols shall only require a
  high school pupil participating in a CCAP partnership to submit one parental
  consent form and principal recommendation for the duration of the pupil's
  participation in the CCAP partnership.
- identify a point of contact for the participating community college district and school district or county office of education partner.
- certify that any community college instructor teaching a course on a high school campus has not been convicted of any sex offense as defined in Education Code Section 87010 or any controlled substance offense as defined in Education Code Section 87011.
- certify that any community college instructor teaching a course at the partnering high school campus has not displaced or resulted in the termination of an existing high school teacher teaching the same course on that high school campus.
- certify that a qualified high school teacher teaching a course offered for college credit at a high school campus has not displaced or resulted in the termination of an existing community college faculty member teaching the same course at the partnering community college campus.
- include a plan by the participating community college district to ensure both of the

### following:

- A community college course offered for college credit at the partnering high school campus does not reduce access to the same course offered at the partnering community college campus; and
- Participation in a CCAP partnership is consistent with the core mission of the community colleges pursuant to Education Code Section 66010.4, and that pupils participating in a CCAP partnership will not lead to enrollment displacement of otherwise eligible adults in the community college.
- \* certify that both the school district and community college district partners comply with local collective bargaining agreements and all state and federal reporting requirements regarding the qualifications of the teacher or faculty member teaching a CCAP partnership course offered for high school credit.
- specify both of the following:
  - Which partner will be the employer of record for purposes of assignment monitoring and reporting to the county office of education; and
  - Which partner will assume reporting responsibilities pursuant to applicable federal teacher quality mandates.
- certify that any pretransfer-level course taught by community college faculty at a
  partnering high school campus shall be offered only to high school pupils who do
  not meet their grade level standard in mathematics, English, or both on an interim
  assessment in grade 10 or 11, as determined by the partnering school district or
  county office of education, and shall involve a collaborative effort between high
  school and community college faculty to deliver an innovative pretransfer course
  as an intervention in the pupil's junior or senior year to ensure that the pupil is
  prepared for college-level work upon graduation.

A community college district participating in a CCAP partnership shall not provide physical education course opportunities to high school pupils or any other course opportunities that do not assist in the attainment of at least one of the following goals:

- developing seamless pathways from high school to community college for career technical education or preparation for transfer;
- improving high school graduation rates; or
- helping high school pupils achieve college and career readiness.

The District will not enter into a CCAP partnership with a school district or county office of education within the service area of another community college district, except where an agreement exists, or is established, between those community college districts authorizing that CCAP partnership.

A high school pupil enrolled in a course offered through a CCAP partnership shall not be assessed any fee that is prohibited by Education Code Section 49011.

The District may assign priority for enrollment and course registration to a pupil seeking to enroll in a community college course that is required for the pupil's CCAP partnership program that is equivalent to the priority assigned to a pupil attending a middle college high school as described in Education Code Section 11300 and consistent with middle college high school provisions in Education Code Section 76001. Units completed by a

pupil pursuant to a CCAP agreement may count towards determining a pupil's registration priority for enrollment and course registration at a community college.

The District may limit enrollment in a community college course solely to eligible high school students if the course is offered at a high school campus, either in person or using an online platform, during the regular school day and the community college course is offered pursuant to a CCAP partnership agreement.

The District may allow a special part-time student participating in a CCAP partnership agreement established pursuant to this article to enroll in up to a maximum of 15 units per term if all of the following circumstances are satisfied:

- The units constitute no more than four community college courses per term;
- The units are part of an academic program that is part of a CCAP partnership
- agreement established pursuant to this article; and
- The units are part of an academic program that is designed to award students both a high school diploma and an associate degree or a certificate or credential.

The governing board of the District exempts special part-time students from the following fee requirements:

- Student representation fee (Education Code Section 76060.5)
- Nonresident tuition fee and corresponding permissible capital outlay fee or processing fee (Education Code Section 76140)
- Transcript fees (Education Code Section 76223)
- Course enrollment fees (Education Code Section 76300)
- Apprenticeship course fees (Education Code Section 76350)
- Child development center fees (Education Code Section 79121)

The District or county office of education shall not receive a state allowance or apportionment for an instructional activity for which the partner has been, or shall be, paid an allowance or apportionment.

The attendance of a high school pupil at a community college as a special part-time or full-time student pursuant to this section is authorized attendance for which the community college shall be credited or reimbursed pursuant to Education Code Section 48802 or 76002, provided that no school district or county office of education has received reimbursement for the same instructional activity. For purposes of calculating classroom-based average daily attendance for classroom-based instruction apportionments, at least 80 percent (80%) of the instructional time offered by a charter school pursuant to an authorized CCAP partnership agreement shall be at the school site, and the charter school shall require the attendance of a pupil for a minimum of 50 percent (50%) of the minimum instructional time required to be offered pursuant to paragraph (1) of subdivision (a) of Education Code Section 47612.5, if the pupil is also a special part-time student enrolled in a community college pursuant to this section and the pupil will receive academic credit upon satisfactory completion of enrolled courses.

For each CCAP partnership agreement entered into pursuant to this section, the district shall report annually to the California Community Colleges Chancellor's Office, the Legislature, the Director of Finance, and the Superintendent all of the following

#### information:

- The total number of high school pupils by school site enrolled in each CCAP partnership, aggregated by gender and ethnicity, and reported in compliance with all applicable state and federal privacy laws.
- The total number of community college courses by course category and type and by school site enrolled in by CCAP partnership participants.
- The total number and percentage of successful course completions, by course category and type and by school site, of CCAP partnership participants.
- The total number of full-time equivalent students generated by CCAP partnership community college district participants.
- The total number of full-time equivalent students served online generated by CCAP partnership community college district participants.



#### Serving the Communities of

Compton, Lynwood, Paramount and Willowbrook, as well as portions of Athens, Bellflower, Carson, Downey, Dominguez, Lakewood, Long Beach, and South Gate

1111 East Artesia Boulevard Compton, CA 90221-5393 Phone: (310) 900-1600 Fax: (310) 605-1458 www.compton.edu

BARBARA J. CALHOUN

President

ANDRES RAMOS

Vice-President

JUANITA DOPLEMORE

Clerk

DR. SHARONI LITTLE

Member

**SONIA LOPEZ** 

Member

KENDRA CARNES

Student Trustee

KEITH CURRY, Ed.D.

President/CEO

Dr. Minodora Moldoveanu President, Academic Senate Compton College

Dear Dr. Moldoveanu:

Below are my responses to the following Academic Senate – Summary of Decisions Made at the *November 16, 2023*, and *December 7, 2023*, Meetings:

## <u>Academic Senate – Summary of Decisions Made at the November</u> 16, 2023, Meeting

#### Other Items:

1. Academic Calendar Language – Remove "classified and" from the language: "The 4-day, 10-hour a day workweek for classified and administrative employees will begin *Monday, June 17, 2024 through Thursday, August 1, 2024.*" Received, please note, the recommendation is outside the purview of the Academic Senate as stated in Board Policy 2520- Academic Senate.

## <u>Academic Senate – Summary of Decisions Made at the December 7, 2023, Meeting</u>

#### **Curriculum Items:**

- 1. Course Reviews, Changes, DE, and Articulation: BUS 101, BUS 102, BUS 111, BUS 120, BUS 121, CDEV 125, CDEV 152, CH 101, SOCI 207. *Accepted as presented.*
- 2. New Course: CIS 161, CIS 162, CIS 163, CIS 164, ENGL 101E. *Accepted as presented.*

#### Other Items:

- 1. Retention and Persistence Plan. Accepted as presented.
- 2. Equivalency Applications for Ethnic Studies. *Received*. The hiring of Damien Montano as an adjunct will proceed and will not proceed for Michael Clark as an adjunct.
- 3. Ethnic Studies Job Description Review. *Received*. This items was forwarded to Human Resources to ensure the minimum qualifications are stated as described in the Minimum Qualifications for Faculty and Administrators in California Community Colleges, 18<sup>th</sup> edition.
- 4. Administrative Regulation 4105 Distance Education. *Accepted with modified.* The definitions of "fully online" and "partially online" were moved under the definition

were moved under the definition section in their entirety. The fragment "additionally, the review and approval of new and existing distance education courses" was removed. Lastly, the second occurrence of the "online course drop policy" was removed as it was identical to the first occurrence.

If you have any additional questions or comments, please contact me at 310-900-1600, ext. 2000, or via email at <a href="mailto:kcurry@compton.edu">kcurry@compton.edu</a>.

Sincerely,

Keith Curry President/CEO

c. Vice Presidents, Academic Senate Executive Committee



#### Serving the Communities of

Compton, Lynwood, Paramount and Willowbrook, as well as portions of Athens, Bellflower, Carson, Downey, Dominguez, Lakewood, Long Beach, and South Gate

1111 East Artesia Boulevard Compton, CA 90221-5393 Phone: (310) 900-1600 Fax: (310) 605-1458 www.compton.edu

BARBARA J. CALHOUN

President

ANDRES RAMOS

Vice-President

JUANITA DOPLEMORE

Clerk

DR. SHARONI LITTLE

Member

SONIA LOPEZ

Member

KENDRA CARNES

Student Trustee

KEITH CURRY, Ed.D.

President/CEO

Dr. Keith Curry CEO/President Compton College 1111 E. Artesia Blvd. Compton, CA 90221

Dr. Curry,

The Facilities Committee reviewed AR 3320 and the December 21, 2023 request (attached) from the Holifield Family at a special meeting on February 13, 2024.

The Committee voted to recommend the following items be moved forward to Consultative Council for review:

- 1. With a donation of at least \$4,600, approve replacing the current signage for the Holifield Library with "Emily B. Hart-Holifield Library" over the interior library entrance/exit. The name will remain in place until the Library is demolished and or repurposed. If approved, the new name will be updated on the Compton College website, the campus map, the campus directory, and all other print or digital references to the library.
- 2. Deny the request for an updated plaque "commemorating her life's work and acknowledgement of naming restoration". (FYI, the cost of a plaque depending on size runs about \$5,000 with installation.)
- 3. Deny the request to rename the whole Library-Student Success Center building the "Emily B. Hart Holifield Library Student Success Center."
- 4. Deny the request for new outdoor signage.
- 5. The request for a new webpage is outside the purview of the Facilities Committee, and not covered under AR 3320

Respectfully,

Facilities Committee Compton College



## **ECONOMIC IMPACT STUDY**

19 Community Colleges. FY 2021–2022 One Mission.

### Regional Investment Analysis

Regional Economic Analysis

Economic Analysis by College

Investment Analysis

#### student perspective

\$7.8B

Benefit: higher future earnings for students

\$1.1B

Cost: tuition, supplies, opportunity costs

\$6.9

benefit to cost ratio for students

22.9%

Rate of return for students

#### taxpayer perspective

\$3.9B

Benefit: future tax revenue, government savings

\$2.6B

Cost: state and local funding

\$1.5

benefit to cost ratio for taxpayers

2.4%

Rate of return for taxpayers

#### social perspective

\$49.5B

Benefit: growth in state economic base, future earnings, tax revenue, and private and social savings

\$4.7B

Cost: all college and student costs

\$10.5

benefit to cost ratio for society

#### N/A

\*\*The rate of return is not reported for the social perspective because the beneficiaries are not necessarily the same as the original investors.

### College Investment Analysis

Select school

Compton College 

▼

Students Total Benefits	\$112.4M
Students Total Cost	\$10.5M
Students Benefit to Co	\$10.7
Students Rate of Return	26.7%

Taxpayer Total Benefits	\$48.2M
Taxpayer Total Costs	\$67.4M
Taxpayer Benefit to C	\$0.7
Taxpayer Rate of Retu	-1.2%

Social Total Benefits	\$601.3M	
Social Total Cost	\$75.4M	
Social Benefit to C	\$8.0	
N/A Rate of Return		









# The Economic Value of Compton College

COVID-19 disclaimer: The data used to generate the findings within this report reflect extraordinary circumstances caused by the national COVID-19 Pandemic. From a financial perspective, the colleges may have seen an increase in expenditures related to quickly transitioning to online or hybrid education and spending on equipment and staff related to the health and welfare of faculty and students. One-time funding may have been received by the colleges through the CARES Act which included the Higher Education Emergency Relief Fund grant. Additionally, students were directly impacted over this period. Rapid changes in the modality of the colleges' programs can have an impact on students' persistence and completion rates. Changes in income and employment can have adverse effects on a student's ability to maintain enrollment or their choice to enroll in college. Childcare availability, health, and safety considerations may have also had adverse effects on enrollment. Lastly, a number of economic indicators used within this report may be reflective of broader changes to the economy during this time, such as unemployment rates and changes in wages.



Compton College (Compton) creates a significant positive impact on the business community and generates a return on investment to its major stakeholder groups—students, taxpayers, and society. Using a two-pronged approach that involves an economic impact analysis and an investment analysis, this study calculates the benefits received by each of these groups. Results of the analysis reflect fiscal year (FY) 2021-22.



The Compton Community College District Service Area, California



#### **Economic impact analysis**

In FY 2021-22, Compton added **\$200 million** in income to the Compton Community College District Service Area economy, a value approximately equal to **1.0%** of the region's total gross regional product (GRP). Expressed in terms of jobs, Compton's impact supported **2,083 jobs**. For perspective, the activities of Compton and its students support **one out of every 76 jobs** in the Compton Community College District Service Area.

#### **Operations spending impact**

- Compton employed 383 full-time and part-time faculty and staff. Payroll amounted to \$34.4 million, much of which was spent in the region for groceries, mortgage and rent payments, dining out, and other household expenses. The college spent another \$20.6 million (excluding construction) on day-to-day expenses related to facilities, supplies, and professional services.
- The net impact of the college's operations spending added \$34.5 million in income to the regional economy in FY 2021-22.

#### **Construction spending impact**

- Compton invests in construction each year to maintain its facilities, create additional capacities, and meet its growing educational demands, generating a short-term infusion of spending and jobs in the regional economy.
- The net impact of Compton's construction spending in FY 2021-22 was \$1.7 million in added income for the Compton Community College District Service Area.

#### Student spending impact

- Some in-region students, referred to as retained students, would have left the Compton Community College District Service Area for other educational opportunities if not for Compton. These retained students spent money on groceries, mortgage and rent payments, and other living expenses at regional businesses.
- The expenditures of retained students in FY 2021-22 added \$1.3 million in income to the Compton Community College District Service Area economy.

#### **Alumni impact**

- Over the years, students have studied at Compton and entered or re-entered the workforce with newly-acquired knowledge and skills. Today, thousands of these former students are employed in the Compton Community College District Service Area.
- The net impact of Compton's former students currently employed in the regional workforce amounted to **\$162.5 million** in added income in FY 2021-22.

## Impacts created by Compton in FY 2021-22



Operations spending impact

\$34.5 million

+



Construction spending impact

\$1.7 million

**+** 

Student spending impact

\$1.3 million





Alumni impact \$162.5 million



Total economic impact \$200.0 million

OR

Jobs supported 2.083



<sup>\*</sup> For the purposes of this analysis, the Compton Community College District Service Area is comprised of the following ZIP Codes in Los Angeles County: 90059, 90220, 90222, 90242, 90262, 90723, 90712, and 90746.



#### मूंड Investment analysis

#### Student perspective

- Compton's FY 2021-22 students paid a present value of \$2.5 million to cover the cost of tuition, fees, supplies, and interest on student loans. They also forwent \$8 million in time and in money that they would have earned had they been working instead of attending college.
- In return for their investment, students will receive a cumulative present value of \$112.4 million in increased earnings over their working lives. This translates to a return of \$10.70 in higher future earnings for every dollar students invest in their education. Students' average annual rate of return is 26.7%.

#### **Taxpayer perspective**

- Taxpayers provided Compton with \$67.4 million of funding in FY 2021-22. In return, they will benefit from added tax revenue, stemming from students' higher lifetime earnings and increased business output, amounting to \$40.1 million. A reduced demand for government-funded services in California will add another **\$8.1 million** in benefits to taxpayers.
- Total taxpayer benefits amount to \$48.2 million, the present value sum of the added tax revenue and public sector savings.

#### Social perspective

- In FY 2021-22, California invested \$75.4 million to support Compton. In turn, the California economy will grow by \$590 million, over the course of students' working lives. Society will also benefit from \$11.3 million of public and private sector savings.
- For every dollar invested in Compton in FY 2021-22, people in California will receive \$8.00 in return, for as long as Compton's FY 2021-22 students remain active in the state workforce.

Students see a high rate of return for their investment in Compton



Average annual return for Compton students

26.7%



Stock market 30-year average annual return

9.6%



Interest earned on savings account (national deposit cap)

0.4% П

Source: Forbes' S&P 500, 1992-2021. FDIC.gov, 2-2022.

#### For every \$1...



Students gain in lifetime earnings

S10.70



Society gains in added income and social savings

\$8.00

#### In total...



Taxpayers gain in added tax revenue and public sector savings

\$48.2 million





### **Executive Summary**

NOVEMBER 2023







# The Economic Value of Compton College



COVID-19 disclaimer: The data used to generate the findings within this report reflect extraordinary circumstances caused by the national COVID-19 Pandemic. From a financial perspective, the colleges may have seen an increase in expenditures related to quickly transitioning to online or hybrid education and spending on equipment and staff related to the health and welfare of faculty and students. One-time funding may have been received by the colleges through the CARES Act which included the Higher Education Emergency Relief Fund grant. Additionally, students were directly impacted over this period. Rapid changes in the modality of the colleges' programs can have an impact on students' persistence and completion rates. Changes in income and employment can have adverse effects on a student's ability to maintain enrollment or their choice to enroll in college. Childcare availability, health, and safety considerations may have also had adverse effects on enrollment. Lastly, a number of economic indicators used within this report may be reflective of broader changes to the economy during this time, such as unemployment rates and changes in wages.

► OMPTON COLLEGE (Compton) creates value in many ways. The college plays a key role in helping students increase their employability and achieve their individual potential. The college retains students in the region, generating new dollars and opportunities for the Compton Community College District Service Area.\* Compton provides students with the education, training, and skills they need to have fulfilling and prosperous careers. Furthermore, Compton is a place for students to meet new people, increase their self-confidence, and promote their overall health and well-being.

Compton influences both the lives of its students and the regional economy. The college supports a variety of industries in the Compton Community College District Service Area, serves regional businesses, and benefits society as a whole in California from an expanded economy and improved quality of life. Additionally, the benefits created by Compton extend to the state and local government through increased tax revenues and public sector savings.



**The Compton Community College District Service Area, California** 

Compton influences both the

lives of its students and the

regional economy.

This study measures the economic impacts created by Compton on the business community and the benefits the college generates in return for the investments made by its key stakeholder groups-students, taxpayers, and society. The following two analyses are presented:



#### **Economic impact analysis**



#### ੁਸ਼ੱੁੱ⊎ Investment analysis

All results reflect employee, student, and financial data, provided by the college, for fiscal year (FY) 2021-22. Impacts on the Compton Community College District Service Area economy are reported under the economic impact analysis and are measured in terms of added income. The returns on investment to students, taxpayers, and society in California are reported under the investment analysis.

For the purposes of this analysis, the Compton Community College District Service Area is comprised of the following ZIP Codes in Los Angeles County: 90059, 90220, 90222, 90242, 90262, 90723, 90712, and 90746.

## **Economic impact analysis**



Compton promotes economic growth in the Compton Community College District Service Area through its direct expenditures and the resulting expenditures of students and regional businesses. The college serves as an employer and buyer of goods and services for its day-to-day and construction operations. The college's activities retain students in the Compton Community College District Service Area, whose expenditures benefit regional vendors. In addition, Compton is one of the primary sources of higher education to the Compton Community College District Service Area residents and a supplier of trained workers to regional industries, enhancing overall productivity in the regional workforce.

#### **Operations spending impact**

Compton adds economic value to the Compton Community College District Service Area as an employer of regional residents and a large-scale buyer of goods and services. In FY 2021-22, the college employed 383 full-time and part-time faculty and staff, 27% of whom lived in the Compton Community College District Service Area. Total payroll at Compton was \$34.4 million, much of which was spent in the region for groceries, mortgage and rent payments, dining out, and other household expenses. In addition, the college spent \$20.6 million (excluding construction) on day-to-day expenses related to facilities, supplies, and professional services.

Compton's day-to-day operations spending added \$34.5 million in income to the region during the analysis year. This figure represents the college's payroll, the multiplier effects generated by the in-region spending of the college and its employees, and a downward adjustment to account for funding that the college received from regional sources. The \$34.5 million in added income is equivalent to supporting 380 jobs in the region.

#### **Construction spending impact**

Compton invests in construction each year to maintain its facilities, create additional capacities, and meet its growing educational demands. While the amount varies from year to year, these quick infusions of income and jobs have a substantial impact on the regional economy. In FY 2021-22, Compton's construction spending generated \$1.7 million in added income, which is equivalent to supporting 22 jobs.

Impacts created by Compton in FY 2021-22

Operations spending impact
\$34.5 million
+
Construction spending impact
\$1.7 million
+
Student spending impact

\$1.3 million
+

Alumni impact \$162.5 million

Total economic impact \$200.0 million

Jobs supported 2,083



#### Student spending impact

Some in-region students, referred to as retained students, would have left the Compton Community College District Service Area if not for the existence of Compton. While attending the college, these retained students spent money on groceries, accommodation, transportation, and other household expenses. This spending generated \$1.3 million in added income for the regional economy in FY 2021-22, which supported 17 jobs in the Compton Community College District Service Area.

#### Alumni impact

The education and training Compton provides for regional residents has the greatest impact. Since the establishment of the college, students have studied at Compton and entered the regional workforce with greater knowledge and new skills. Today, thousands of former Compton students are employed in the Compton Community College District Service Area. As a result of their education from Compton, the students receive higher earnings and increase the productivity of the businesses that employ them. In FY 2021-22, Compton alumni generated \$162.5 million in added income for the regional economy, which is equivalent to supporting 1,664 jobs.

#### **Total impact**

Compton added \$200 million in income to the Compton Community College District Service Area economy during the analysis year, equal to the sum of the operations and construction spending impacts, the student spending impact, and the alumni impact. For context, the \$200 million impact was equal to approximately 1.0% of the total gross regional product (GRP) of the Compton Community College District Service Area.

Compton's total impact can also be expressed in terms of jobs supported. The \$200 million impact supported 2,083 regional jobs, using the jobs-to-sales ratios specific to each industry in the region. This means that one out of every 76 jobs in the Compton Community College District Service Area is supported by the activities of Compton and its students.

In addition, the \$200 million, or 2,083 supported jobs, stemmed from different industry sectors. For instance, among non-education industry sectors, the spending of Compton and its students and the activities of its alumni in the Health Care & Social Assistance industry sector supported 378 jobs in FY 2021-22. If the college did not exist, these impacts would not have been generated in the Compton Community College District Service Area.

Compton impacts by industry (jobs supported)



378

Health Care & Social Assistance



Retail Trade



Other Services (except Public Administration)



103

Professional & Technical Services



102

Manufacturing

One out of every 76 jobs in the Compton Community College District Service Area is supported by the activities of Compton and its students.

## **Investment analysis**



An investment analysis evaluates the costs associated with a proposed venture against its expected benefits. The analysis presented here evaluates Compton as an investment from the perspectives of students, taxpayers, and society in California.

#### Student perspective

In FY 2021-22, Compton served 5,932 credit and 100 non-credit students. In order to attend the college, the students paid for tuition, fees, books, and supplies. They also took out loans and will incur interest on those loans. Additionally, students gave up money they would have otherwise earned had they been working instead of attending college. The total investment made by Compton's students in FY 2021-22 amounted to a present value of \$10.5 million, equal to \$2.5 million in out-ofpocket expenses (including future principal and interest on student loans) and \$8 million in forgone time and money.

In return for their investment, Compton's students will receive a stream of higher future earnings that will continue to grow throughout their working lives. For example, the average Compton associate degree graduate from FY 2021-22 will see annual earnings that are \$10,000 higher than a person with a high school diploma or equivalent working in California. Over a working lifetime, the benefits of the associate degree over a high school diploma will amount to an undiscounted value of \$440 thousand in higher earnings per graduate. The present value of the cumulative higher future earnings that Compton's FY 2021-22 students will receive over their working careers is \$112.4 million.

The students' benefit-cost ratio is 10.7. In other words, for every dollar students invest in Compton in the form of out-of-pocket expenses and forgone time and money, they will receive a cumulative value of \$10.70 in higher future earnings. Annually, the students' investment in Compton has an average annual internal rate of return of 26.7%, which is impressive compared to the U.S. stock market's 30-year average rate of return of 9.6%. Students see a high rate of return for their investment in Compton



Average annual return for Compton students

26.7%



Stock market 30-year average annual return

9.6%

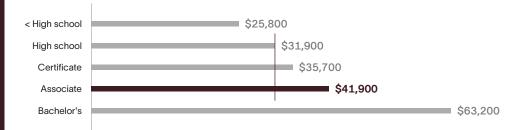


Interest earned on savings account (national deposit cap)

0.4%

Source: Forbes' S&P 500, 1992-2021. FDIC.gov, 2-2022.

The average associate degree graduate from Compton will see an increase in earnings of \$10,000 each year compared to a person with a high school diploma or equivalent working in California.



Source: Lightcast employment data.



#### Taxpayer perspective

Taxpayers invested \$67.4 million in the college in FY 2021-2022, equal to the amount of state and local government funding. In return, the college generates substantial benefits for taxpayers. These benefits to taxpayers consist primarily of taxes that the state and local government will collect from the added revenue created in the state. As Compton students will earn more, they will make higher tax payments throughout their working lives. Students' employers will also make higher tax payments as they increase their output and pur-

chases of goods and services. By the end of the FY 2021-22 students' working lives, the state and local government will have collected a present value of \$40.1 million in added taxes.

Benefits to taxpayers will also consist of savings generated by the improved lifestyles of Compton students and the corresponding reduced government services. Education is statistically correlated with a variety of lifestyle changes. The education that Compton students receive will generate savings

in three main categories: 1) healthcare, 2) justice system, and 3) income assistance. Improved health will lower students' demand for national health care services. In addition, costs related to the justice system will decrease. Compton students will be more employable, so their reduced demand for income assistance such as welfare and unemployment benefits will benefit taxpayers. For a list of study references, contact the college for a copy of the main report. Altogether, the present value of the benefits associated with an education from Compton will generate \$8.1 million in savings to state and local taxpayers. Total taxpayer benefits amount to \$48.2 million, the present value sum of the added tax revenue and public sector savings.

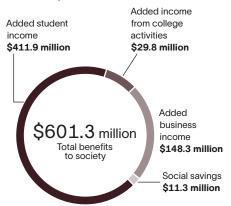
Total taxpayer benefits amount to **\$48.2 million**, the present value sum of the added tax revenue and public sector savings.

#### Social perspective

Society as a whole in California benefits from the presence of Compton in two major ways. Primarily, society benefits from an increased economic base in the state. This is attributed to the added income from students' increased lifetime earnings (added student income) and increased business output (added business income), which raise economic prosperity in California.

Benefits to society also consist of the savings generated by the improved lifestyles of Compton students. As discussed in the previous section, education is statistically correlated with a variety of lifestyle changes that generate social savings. Note that these costs are avoided by the consumers but are distinct from the costs avoided by the taxpayers outlined above. Healthcare savings include avoided medical costs associated with smoking, alcohol dependence, obesity, drug abuse, and depression. Justice system savings include avoided costs to the government and society due to less judicial activity. Income assistance savings include reduced welfare and unemployment claims. For a list of study references, contact the college for a copy of the main report.

#### Social benefits in California from Compton



Source: Lightcast impact model

Altogether, the social benefits of Compton equal a present value of \$601.3 million. These benefits include \$411.9 million in added student income, \$148.3 million in added business income, \$29.8 million in added income from college activities, as well as \$11.3 million in social savings related to health, the justice system, and income assistance in California. People in California invested a present value total of \$75.4 million in Compton in FY 2021-22. The cost includes all the college and student costs.

The benefit-cost ratio for society is 8.0, equal to the \$601.3 million in benefits divided by the \$75.4 million in costs. In other words, for every dollar invested in Compton, people in California will receive a cumulative value of \$8.00 in benefits. The benefits of this investment will occur for as long as Compton's FY 2021-22 students remain employed in the state workforce.

#### Summary of investment analysis results

The results of the analysis demonstrate that Compton is a strong investment for students and society. As shown, students receive a great return for their investments in a Compton education. From the taxpayers' perspective, the benefits generated by the college and its students recover a significant portion of the costs borne by taxpayers and create a wide range of social benefits throughout California. The results of the analysis demonstrate that Compton is a strong investment for all three major stakeholder groups—students, taxpayers, and society. As shown, students receive a great return for their investments in an education from Compton. At the same time, taxpayers' investment in Compton returns more to government budgets than it costs and creates a wide range of social benefits throughout California.





#### Student perspective

Present value benefits

\$112.4 million

Present value costs

\$10.5 million

Net present value

\$101.8 million

Benefit-cost ratio

Rate of return

10.7

26.7%



#### **Taxpayer perspective**

Present value benefits

\$48.2 million



#### Social perspective

Present value benefits

\$601.3 million

Present value costs

\$75.4 million

Net present value

\$525.9 million

Benefit-cost ratio

Rate of return

8.0

n/a\*

<sup>\*</sup>The rate of return is not reported for the social perspective because the beneficiaries are not necessarily the same as the original investors.

### Conclusion

The results of this study demonstrate that Compton creates value from multiple perspectives. The college benefits regional businesses by increasing consumer spending in the region and supplying a steady flow of qualified, trained workers to the workforce. Compton enriches the lives of students by raising their lifetime earnings and helping them achieve their individual potential. The college benefits state and local taxpayers through increased tax receipts and a reduced demand for government-supported social services. Finally, Compton benefits society as a whole in California by creating a more prosperous economy and generating a variety of savings through the improved lifestyles of students.



#### About the study

Data and assumptions used in the study are based on several sources, including the FY 2021-22 academic and financial reports from Compton, industry and employment data from the U.S. Bureau of Labor Statistics and U.S. Census Bureau, outputs of Lightcast's Multi-Regional Social Accounting Matrix model, and a variety of studies and

The results of this study demonstrate that Compton creates value from multiple perspectives.

surveys relating education to social behavior. The study applies a conservative methodology and follows standard practice using only the most recognized indicators of economic impact and investment effectiveness. For a full description of the data and approach used in the study, please contact the college for a copy of the main report.

# **Lightcast**

Lightcast provides colleges and universities with labor market data that help create better outcomes for students, businesses, and communities. Our data, which cover more than 99% of the U.S. workforce, are compiled from a wide variety of government sources, job postings, and online profiles and résumés. Hundreds of institutions use Lightcast to align programs with regional needs, drive enrollment, connect students with in-demand careers, track their alumni's employment outcomes, and demonstrate their institution's economic impact on their region. Visit lightcast.io/solutions/education to learn more or connect with us.



# The economic value of Compton College

ANALYSIS OF THE ECONOMIC IMPACT
AND RETURN ON INVESTMENT OF EDUCATION



# Lightcast & Community Colleges

20+ years working with higher education institutions

3,000+ economic impact studies completed

2M students used Lightcast's career pathways tool in 2020

7 of 10 2021 Aspen Prize finalists received Lightcast economic impact studies

10 of 10 2021 Aspen Prize finalists are Lightcast customers



# What is an **ECONOMIC IMPACT ANALYSIS?**

Measures how an event or institution affects the local economy

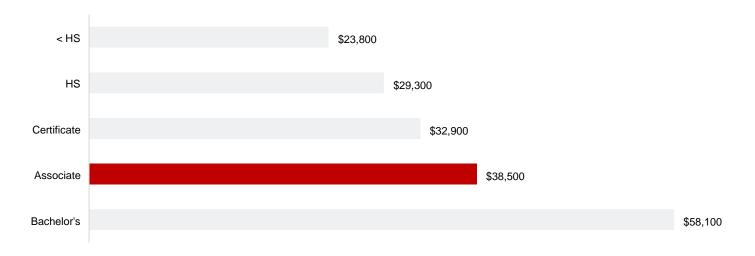


# What is an INVESTMENT ANALYSIS?

A comparison of the costs and benefits to determine the return on investment

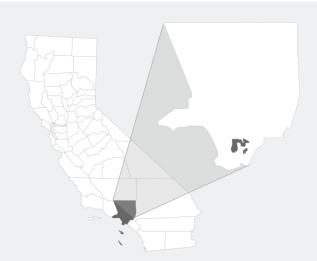
# About the Compton Community College District Service Area

AVERAGE EARNINGS BY EDUCATION LEVEL



\$20 billion

Total Gross Regional Product (GRP)



157,560

**Total Jobs** 

# Compton in FY 2021-22

5,932

Credit students served Non-credit students served

\$34.4 million 383

Total payroll/benefits Employees

\$956.4 thousand 47%

Total tuition revenue

Students from outside the region

## Overview of results



# \$200 million

Total income added to the region

1.0%

Of region's GRP

2,083

Total jobs supported in the region



10.7

Benefit-cost ratio for students

8.0

Benefit-cost ratio for society

## **ECONOMIC IMPACT ANALYSIS**



# Operations Spending Impact

College payroll and other spending + ripple effects

\$34.5 million

Added regional income

OR

380

Jobs supported in the region



# Construction Spending Impact

College construction expenditures + ripple effects

\$1.7 million

Added regional income

OR

**22** 

Jobs supported in the region

## **ECONOMIC IMPACT ANALYSIS**



## Student Spending Impact

Relocated/retained student spending + ripple effects

\$1.3 million

Added regional income

OR

**17** 

Jobs supported in the region



## Alumni Impact

Higher alumni earnings and increased business profit + ripple effects

**\$162.5** million

Added regional income

OR

1,664

Jobs supported in the region



### **ECONOMIC IMPACT ANALYSIS**

# Total Impact

## \$200 million

Total income added in the region

OR

1.0%

Of region's GRP

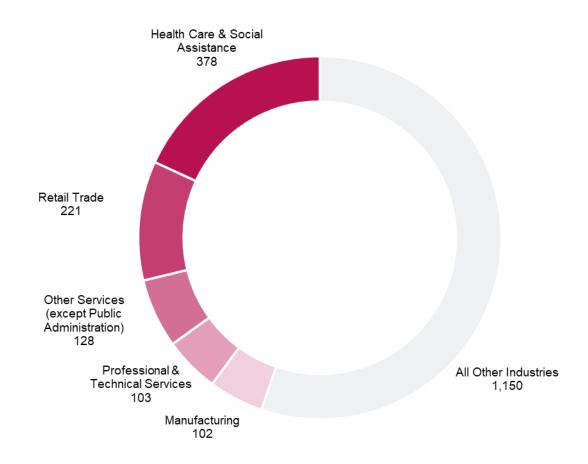
2,083

Total jobs supported in the region

OR

out 76 jobs in the region

Impacts by industry (jobs supported)





## **INVESTMENT ANALYSIS**



Student Perspective

\$112.4 million

Benefit: Higher future earnings

\$10.5 million

Cost: Tuition, supplies, opportunity cost

10.7

Benefit/cost ratio

26.7%

Rate of return



Taxpayer Perspective

\$48.2 million

Benefit: Future tax revenue, government savings

\$67.4 million

Cost: State and local funding



Social Perspective

\$601.3 million

Benefit: Growth in state economic base, future earnings, tax revenue, and private and social savings

\$75.4 million

Cost: All college and student costs

8.0

Benefit/cost ratio

n/a\*

Rate of return

Future benefits are discounted to the present.

<sup>\*</sup> The rate of return is not reported for the social perspective because the beneficiaries are not necessarily the same as the original investors.

## **Next Steps**

Send the executive summary to state legislators.

Share industry impacts with local business partners.

Share results with state & local media.

Use social media
to broadcast student
returns to prospective
students and
parents.

Use campus fliers, newsletters, & websites to publish results.

Leverage impacts for proposals, grant writing, & strategic planning.

# Share your results

Combine your results with other institutional highlights to create a fact sheet.

MASSASOIT Students

Massasoit Student Diversity

12,519

10,322

Full time 2,453

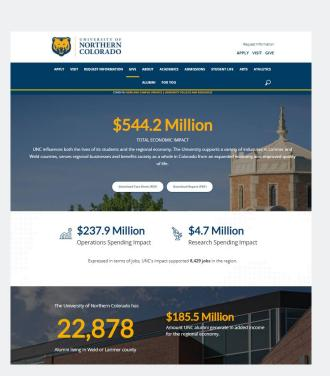
6,995

Fall time 2,453


Furthing Faculty Ratio 17:1

Fractive Ratio 17:1

Create a web page that includes written highlights, animations, and videos.



Include your results in your periodic publications.

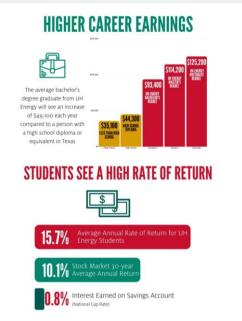


## Share your results

Create a press release or hold a press conference to share results with your state and local media.



Use social media to share your investment results with prospective students.



# Use your study to help secure additional funding.

#### Emsi's Capital Analysis Justifies Funding for New UT Martin STEM Facility

OCTOBER 24, 2016 BY MATTHEW HYNDMAN

#### Summary:

In a time of serious need, the University of Tennessee at Martin (UT Martin) used Emsi's Economic Impact and Capital Analysis studies to demonstrate the ROI that would come from building a proposed STEM facility. The results, in part, led to a boost in state funding—reducing the university's share of facility construction costs from 25% to 10%.



#### Key takeaways:

- UT Martin leveraged Ems's Economic Impact and Capital Analysis studies to communicate the
  institution's value and make the case for additional state funding to build a new STEM facility—now known as
  the Latimer Engineering and Science Building.
- Among other things, the study found that building the new facility would generate 900-plus jobs.
- The Capital Analysis helped justify a state budget amendment increasing state funding of the \$65 million project.

Led by its current Interim Chancellor, Dr. Robert Smith—a longtime acquaintance of Emsi from his time at Slippery Rock University in Pennsylvania—UT Martin came to Emsi last year needing support for a critical project. Limited by inadequate space and antiquated laboratory facilities, UT Martin needed to prove that the proposed construction of a new STEM facility would be a smart and profitable investment for the state.

After working with Emsi several years ago, Smith knew that Emsi could provide him with the analysis he needed to advance UT Martin's cause. Emsi consultants worked closely with the UT Martin team to develop a customized report based on the Economic Impact Study and the Capital Analysis. The report would show the broad-reaching value of UT Martin and detail the potential ROI of building the new STEM facility.

The results of this study were prepared by



For a copy of the report, please contact Compton.